ELF Handling For Thread-Local Storage

Ulrich Drepper, Red Hat Inc. drepper@redhat.com Version 0.20 December 21, 2005

Based on:

Intel Itanium Processorspecific Application Binary Interface, May 2001, Document Number: 245370-003

Thread-Local Storage, Version 0.68, Sun Microsystems, September 4, 2001

1 Motivation

Increasing use of threads lead developers to wish for a better way of dealing with thread-local data. The POSIX thread interface defines interfaces which allow storing void \star objects separate for each thread. But the interface is cumbersome to use. A key for the object has to be allocated dynamically at run-time. If the key isn't used anymore it must be freed. While this is already a lot of work and error prone it becomes a real problem when combined with dynamically loaded code.

To counter these problems it was decided to extend the programming languages to let the compiler take over the job. For C and C++ the new keyword __thread can be used in variable definitions and declarations. This is not an official extension of the language but compiler writers are encouraged to implement them to support the new ABI. Variables defined and declared this way would automatically be allocated local to each thread:

```
__thread int i;
__thread struct state s;
extern __thread char *p;
```

The usefulness of this is not limited to user-programs. The run-time environment can also take advantage of it (e.g., the global variable errno must be thread-local) and compilers can perform optimizations which create non-automatic variables. Note that adding __thread to the definition of an automatic variable makes no sense and is not allowed since automatic variables are always thread-local. Static function-scope variables on the other hands are candidates, though.

The thread-local variables behave as expected. The address operator returns the address of the variable for the current thread. The memory allocated for thread-local variables in dynamically loaded modules gets freed if the module is unloaded. The only real limitation is that in C++ programs thread-local variables must not require a static constructor.

To implement this new feature the run-time environment must be changed. The binary format must be extended to define thread-local variables separate from normal variables. The dynamic loader must be able to initialize these special data sections. The thread library must be changed to allocate new thread-local data sections for new threads. The rest of this document will describe the changes to ELF format and what the run-time environment has to do.

Not all architectures ELF is available for are supported in the moment. The list of architectures which is supported and described in this document are:

- IA-32
- IA-64
- SPARC (32-bit and 64-bit)
- SuperHitachi (SH)
- Alpha
- x86-64
- S390 (31-bit and 64-bit)

The description for HP/PA 64-bit awaits integration into this document and all other architectures have as of the time of this writing no (finalized) support.

Field	.tbss	.tdata
sh_name	.tbss	.tdata
sh_type	SHT_NOBITS	SHT_PROGBITS
sh_flags	SHF_ALLOC +	SHF_ALLOC + SHF_WRITE
	SHF_WRITE + SHF_TLS	+ SHF_TLS
sh_addr	virtual address of section	virtual address of section
sh_offset	0	file offset of initialization image
sh_size	size of section	size of section
sh_link	SHN_UNDEF	SHN_UNDEF
sh_info	0	0
sh_addralign	alignment of section	alignment of section
sh_entsize	0	0

Table 1: Section table entries for .tbss and .tdata

2 Data Definitions

The changes required to emit thread-local data objects are minimal. Instead of putting variables in sections .data and .bss for initialized and uninitialized data respectively, thread-local variables are found in .tdata and .tbss. These sections are defined just like the non-threaded counterparts with just one more flag set in the flags for the section. The section table entries for these sections look as shown in table 1. As can be seen the only difference to a normal data section is that the SHF_TLS flag is set.

The names of the sections, as is in theory the case for all sections in ELF files, are not important. Instead the linker will treat all sections of type SHT_PROGBITS with the SHF_TLS flags set as .tdata sections, and all sections of type SHT_NOBITS with SHF_TLS set as .tbss sections. It is the responsibility of the producer of the input files to make sure the other fields are compatible with what is described in table 1.

Unlike the normal .data sections the running program will not use the .tdata section directly. The section is possibly modified at startup time by the dynamic linker performing relocations but after that the section data is kept around as the **initializa-tion image** and not modified anymore. For each thread, including the initial one, new memory is allocated into which then the content of the initialization image is copied. This ensures that all threads get the same starting conditions.

Since there is no one address associated with any symbol for a thread-local variable the normally used symbol table entries cannot be used. In executables the st_value field would contain the absolute address of the variable at run-time, in DSOs the value would be relative to the load address. Neither is viable for TLS variables. For this reason a new symbol type STT_TLS is introduced. Entries of this type are created for all symbols referring to thread-local storage. In object files the st_value field would contain the usual offset from the beginning of the section the st_shndx field refers to. For executables and DSOs the st_value field contains the offset of the variable in the TLS initialization image.

Field	Value
p_type	PT_TLS
p_offset	File offset of the TLS initialization image
p_vaddr	Virtual memory address of the TLS initialization image
p_paddr	Reserved
p_filesz	Size of the TLS initialization image
p_memsz	Total size of the TLS template
p_flags	PF_R
p_align	Alignment of the TLS template

Table 3: Program header table entry for initialization image

The only relocations which are allowed to use symbols of type STT_TLS are those which are introduced for handling TLS. These relocations cannot use symbols of any other type.

To allow the dynamic linker to perform this initialization the position of the initialization image must be known at run-time. The section header is not usable; instead a new program header entry is created. The content is as specified in table 3.

Beside the program header entry the only other information the dynamic linker needs is the DF_STATIC_TLS flag in the DT_FLAGS entry in the dynamic section. This flag allows to reject loading modules dynamically which are created with the static model. The next section will introduce these two models.

Each thread-local variable is identified by an offset from the beginning of the thread-local storage section (in memory, the .tbss section is allocated directly following the .tdata section, with the alignent obeyed). No virtual address can be computed at link-time, not even for executables which otherwise are completely relocated.

3 Run-Time Handling of TLS

As mentioned above, the handling of thread-local storage is not as simple as that of normal data. The data sections cannot simply be made available to the process and then used. Instead multiple copies must be created, all initialized from the same initialization image.

In addition the run-time support should avoid creating the thread-local storage if it is not necessary. For instance, a loaded module might only be used by one thread of the many which make up the process. It would be a waste of memory and time to allocate the storage for all threads. A lazy method is wanted. This is not much extra burden since the requirement to handle dynamically loaded objects already requires recognizing storage which is not yet allocated. This is the only alternative to stopping all threads and allocating storage for all threads before letting them run again.

We will see that for performance reasons it is not always possible to use the lazy allocation of thread-local storage. At least the thread-local storage for the application itself and the initially loaded DSOs are usually always allocated right away.

With the allocation of the memory the problems with using thread-local storage are not yet over. The symbol lookup rules the ELF binary format defines do not allow to determine the object which contains the used definition at link-time. And if the object is not known the offset of the variable inside the thread-local storage section for the object cannot be determine either. Therefore the normal linking process cannot happen.

A thread-local variable is therefore identified by a reference to the object (and therefore thread-local storage section of the object) and the offset of the variable in the thread-local storage section. To map these values to actual virtual addresses the run-time needs some data structures which did not exist so far. They must allow to map the object reference to an address for the respective thread-local storage section of the module for the current thread. For this two variants are currently defined. The specifics of the ABIs for different architectures require two variants.¹

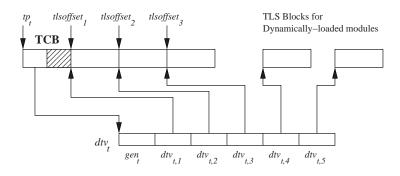


Figure 1: Thread-local storage data structures, variant I

¹One reason to use variant II is that for historic reasons the layout of the memory pointed to by the thread register is incompatible with variant I.

Variant I (see figure 1) for the thread-local storage data structures were developed as part of the IA-64 ABI. Being brand-new, compatibility was no issue. The thread register for thread t is denoted by tp_t . It points to a Thread Control Block (TCB) which contains at offset zero a pointer to the dynamic thread vector dtv_t for the thread.

The dynamic thread vector contains in the first field a generation number gen_t which is used in the deferred resizing of the dtv_t and allocation of TLS blocks described below. The other fields contain pointers to the TLS blocks for the various modules loaded. The TLS blocks for the modules loaded at startup time are located directly following the TCB and therefore have an architecture-specific, fixed offset from the address of the thread pointer. For all initially available modules the offset of any TLS block (and therefore thread-local variable) from the TCB must be fixed after the program start.

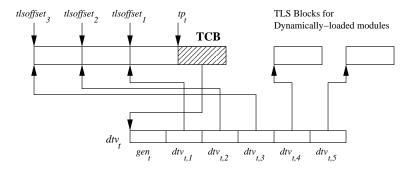


Figure 2: Thread-local storage data structures, variant II

Variant II has a similar structure. The only difference is that the thread pointer points to a Thread Control Block of unspecified size and content. Somewhere the TCB contains a pointer to the dynamic thread vector but it is not specified where. This is under control of the run-time environment and the pointer must not be assumed to be directly accessible; compilers are not allowed to emit code which directly access the dtv_t .

The TLS blocks for the executable itself and all the modules loaded at startup are located just below the address the thread pointer points to. This allows compilers to emit code which directly accesses this memory. Access to the TLS blocks is possible again through the dynamic thread vector, which has the same structure as in variant I, but also relative to the thread pointer with some offset which is fixed after the program starts. The offset of TLS data for the executable itself is even known at link-time.

At program start time the TCB along with the dynamic thread vector is created for the main thread. The position of the TLS blocks for the individual modules is computed using architecture specific formulas based on the size and alignment requirements ($tlssize_x$ and $align_x$) of the respective TLS block. In the architecture specific sections the formulas will use a function 'round' which returns its first argument rounded up to the next multiple of its second argument:

$$\operatorname{round}(x, y) = y \times \lceil x/y \rceil$$

The memory for the TLS blocks does not necessarily has to be allocated right away. It depends on the model, static or dynamic, the module is compiled with whether it is necessary or not. If the static model is used the address (better said, offset from the thread pointer tp_t) is computed using relocations by the dynamic linker at program start time and compiler generated code directly uses these offsets to find the variable addresses. In this case memory has to be allocated right away. In the dynamic model finding the address of a variable is deferred to a function named __tls_get_addr which is provided by the run-time environment. This function is also able to allocate and initialize the necessary memory if this has not happened yet.

3.1 Startup and Later

For programs using thread-local storage the startup code must set up the memory for the initial thread before transferring control. Support for thread-local storage in statically linked applications is limited. Some platforms (like IA-64) don't define static linking in the ABI (if it is supported it is non-standard), other platforms like Sun's discourage the use of static linking since only limited functionality is available. In any case is dynamically loading modules in statically linked code severely limited or completely impossible. Therefore is the handling of thread-local storage very much simpler since only one module, the executable itself, exists.

The more interesting case is handling thread-local-storage in dynamically linked code. In this case the dynamic linker must include support for handling this kind of data sections. The requirements added by the ability to dynamically load code which uses thread-local storage are described in the next section.

To set up the memory for the thread-local storage the dynamic linker gets the information about each module's thread-local storage requirements from the PT_TLS program header entry (see table 3). The information of all modules is collected. This can possibly be handled with a linked list of records which contain

- a pointer to the TLS initialization image,
- the size of the TLS initialization image,
- the $tlsoffset_m$ for the module,
- a flag indicating whether the module uses the static TLS model (only if the architecture supports the static TLS model).

This list will be extended when dynamically loading additional modules (see next section) and it will be used by the thread library to set up the TLS blocks for a newly created thread. It would also be possible to merge two or more initialization records for the initial set of modules to shorten the list.

If all TLS memory would have to be allocated at startup time the total size would be $tlssize_S = tlsoffset_M + tlssize_M$ where M is the number of modules present at startup time. It is not necessary to allocated all this memory right away unless one module is compiled for the static model. If all modules use the dynamic model it is possible to defer the allocation. An optimized implementation will not blindly follow the flag indicating the use of the static model. If the required amount of memory is small it might not be worth the effort to defer the allocation, it might even save time and resources.

As explained at the beginning of this section, a variable in thread-local storage is specified by a reference to a module and an offset in the TLS block. Given the dynamic thread vector data structure we can define the module reference as an integer starting with 1 (one) which can be used to index the dtv_t array. The number each module receives is up to the run-time environment. Only the executable itself must receive a fixed number, 1 (one), and all other loaded modules must have different numbers.

Computing the thread-specific address of a TLS variable is therefore a simple operation which can be performed by compiler-generated code which uses variant I. But it cannot be done by the compiler for architectures following variant II and there is also a good reason to not do it: deferred allocation (see below).

Instead a function named __tls_get_addr is defined which could in theory be implemented like this (this is the form this function has for IA-64; other architectures might use a different interface):

```
void *
__tls_get_addr (size_t m, size_t offset)
{
    char *tls_block = dtv[thread_id][m];
    return tls_block + offset;
}
```

How the vector dtv[thread_id] is located is architecture specific. The sections describing the architecture-dependent parts of the ABIs will give some examples. One should regard the expression dtv[thread_id] as a symbolic representation of this process. m is the module ID, assigned by the dynamic linker at the time the module (application itself or a DSO) was loaded.

Using the __tls_get_addr function has the additional advantage to allow implementing the dynamic model where the allocation of the TLS blocks is deferred to the first use. For this we simply have to fill the dtv[thread_id] vector with a special value which can be distinguished from any regular value and possibly the value indicating an empty entry. It is simple to change the implementation of __tls_get_addr to do the extra work:

```
void *
__tls_get_addr (size_t m, size_t offset)
{
    char *tls_block = dtv[thread_id][m];
    if (tls_block == UNALLOCATED_TLS_BLOCK)
       tls_block = dtv[thread_id][m] = allocate_tls (m);
    return tls_block + offset;
}
```

The function allocate_tls needs to determine the memory requirements for the TLS of module m and initialize it appropriately. As described in section 2 there are two kinds of data: initialized and uninitialized. The initialized data must be copied from the relocated initialization image set up when module m was loaded. The uninitialized data must be set to zero. An implementation could look like this:

tlssize[m],tlsinit_size[m], and tlsinit_image[m] have to be determined in an implementation-dependent way. They are all known after module m has been loaded. Note that the same image tlsinit_image[m] is used for all threads, whenever they are created. A thread does not inherit the data from it's parent.

Both variants for the storage data structures allow using the static model. The modules which are compiled this way can be recognized by the DF_STATIC_TLS flag in the DT_FLAGS entry in the dynamic section. If such a module is part of the initial set of modules (remember, such modules cannot be loaded dynamically) the memory for the TLS block must be allocated immediately at startup time for the initial thread and whenever a new thread is created for this new thread. Otherwise the allocation can be deferred and the elements of dtv_t are set to an implementation defined value (UNALLOCATED_TLS_BLOCK in the example code above).

3.2 Dynamic Loading

Dynamic loading of modules adds some more complexity to the picture. First, there should not be a limit on how many modules which use thread-local storage can be loaded at one point which means the dtv_t arrays must be enlarged if necessary. Second, it is absolutely necessary to avoid memory leaks. This must be kept in mind when optimizing the implementation for speed. The speed problems arise when deallocating memory of the TLS block of an unloaded module. The slots in the dynamic thread vector must be reused sooner or later. Not doing this would mean constantly extending the vector when loading new modules.

Since deallocating and then reallocating memory is expensive, especially since it has to be done for each individual thread, one might want to avoid the costs by keeping the memory around. But this must never lead to memory leaks if the same module is loaded and unloaded multiple times.

Now that the restrictions of the implementation are clear the actual work which has to be performed must be described. Dynamically loading modules which contain thread-local storage requires preparing the application for using the currently running and all future threads for using this memory. Note that loading modules which do not use thread-local storage themselves do not require special attention regardless of

whether the rest of the program uses thread-local storage. The information about the new TLS block must be added to the list of initialization records and the counter for the number of loaded modules M must be incremented. While this takes care of threads which will be created afterwards already running threads must be prepared, too.

Loading a new module can mean that the size of the dynamic thread vector allocated for any given thread is possibly too small. This is what the generation counter gen_t in each dtv_t helps to detect. If the vector is accessed the first thing to do is to make sure the generation number is up-to-date and if not, allocate a larger vector. While this theoretically could be done by the thread which creates the new thread (or the new thread itself) this would only lead to sychronization problems and possibly unnecessary work if a thread does not use any thread-local storage. Since dynamically loaded modules cannot use the static model it is never necessary to allocate new elements in dtv_t right away. It is always possible to defer this until the first use in which case __tls_get_addr is used.

3.3 Statically Linked Applications

The TLS handling in statically linked applications is much simpler than in dynamically linked code. At least if it is determined that statically linked applications cannot dynamically load more modules. Even on systems which under some circumstances allow dynamically loading (such as systems using the GNU C library) dynamic loading might be restricted to loading to very basic modules and disallow those modules containing code using or defining thread-local storage.

Therefore statically linked code always has exactly one TLS block. And since only one module is ever used there is also no question about the variable offsets. Since all thread-local variables must be contained in this one TLS block the offset is also known at link-time.

The linker will always be able to fill in the module ID and offset and perform code relaxations. There is no work for the startup code to except setting up the TLS block for the initial thread. The thread library will have to do the same for newly created threads. This is a simple task since there is exactly one initialization image.

From the discussions in this section we can already see that the access of the TLS blocks is very simple since the $tlsoffset_1$ value is known at link-time and adding the thread pointer, the $tlsoffset_1$ value, and the variable offset results in the address of the variable. For some architectures the linker can automatically help to improve the code by rewriting the compiler-generated code. When discussing the thread-local storage access models we will see how much simpler the code gets and when discussing the linker relaxations we will see how the linker can perform all the necessary optimizations.

3.4 Architecture Specific Definitions

Not all architectures use the same variant for the thread-local storage data structures and some other requirements are also different. The handling of the thread pointer is so low-level that it naturally is architecture specific. This section describes these bits to fill in the gaps in the discussion so far and prepares for the description of the inner workings of the startup code.

3.4.1 IA-64 specific

The IA-64 ABI specifies the use of thread-local storage data structures according to variant I above. The size of the TCB is 16 bytes where the first 8 bytes contain the pointer to the dynamic thread vector. The other 8 bytes are reserved for the implementation.

The address of the dtv_t array can be determined by loading the 64-bit word tp_t pointed to by the thread register, tp (GR 13). Each element of dtv_t is 8 bytes in size to accommodate a pointer.

The TLS blocks for all modules present at startup time (i.e. those which cannot be unloaded) are created consecutively following the TCB. The $tlsoffset_x$ values are computed as follows:

 $tlsoffset_1 = round(16, align_1)$ $tlsoffset_{m+1} = round(tlsoffset_m + tlssize_m, align_{m+1})$

for all m in $1 \le m \le M$ where M is the total number of modules.

The function __tls_get_addr is defined in the IA-64 ABI as described above:

extern void *__tls_get_addr (size_t m, size_t offset);

It takes the module ID and the offset as parameters requiring relocations to change the calling code to provide the needed information.

3.4.2 IA-32 specific

The IA-32 ABIs specify the use of thread-local storage data structures according to variant II. Note the use of the plural: there are two versions of the IA-32 ABI. The data structure layout does not differ between the two models. The size of the TCB does not matter for the ABIs. The dynamic thread vector cannot be directly accessed from compiler generated code. Each element of the dtv_t is 4 bytes in size, enough for a pointer and certainly enough for a generation counter.

Since the IA-32 architecture is low on registers the thread register is encoded indirectly through the ggs segment register. The only requirement about this register is that the actual thread pointer tp_t can be loaded from the absolute address 0 via the ggsregister. The following code would load the thread pointer in the ggs register:

movl %gs:0, %eax

To access TLS blocks for modules using the static model the $tlsoffset_m$ offsets have to be known. These values must be **subtracted** from the thread register value. Unlike what happens on IA-64 where the offsets are added. The offsets are computed as follows:

for all m in $1 \le m \le M$ where M is the total number of modules. These formulas differ slightly from the IA-64 formulas because of the fact that the values have to be subtracted.

The __tls_get_addr function also differs slightly from the IA-64 version. The prototype is

```
extern void *__tls_get_addr (tls_index *ti);
```

where the type tls_index is defined as

```
typedef struct
{
    unsigned long int ti_module;
    unsigned long int ti_offset;
} tls_index;
```

The element names are given only for presentation purposes. They are not available outside the run-time environment. The information passed to the function is the same as for the IA-64 version of this function but only code to pass one parameter must be generated and the values need not be loaded from the GOT by the calling code. Instead this is centralized in the __tls_get_addr function. Note that the elements of the structure have the same size as individual elements of the GOT. Therefore such a structure can be defined on the GOT, occupying two GOT entries.

The definition of this function is one of the things which distinguish the two IA-32 ABIs. The ABI defined by Sun Microsystems uses the traditional IA-32 calling convention for this function where the parameter is passed to the function on the stack. The GNU variant of the ABI defines that the parameter is passed to the function in the %eax register. To avoid conflicts with the Sun interface the function has a different name (note the **three** leading underscores):

```
extern void *___tls_get_addr (tls_index *ti)
__attribute__ ((__regparm__ (1)));
```

This declaration uses the notation for the GNU C compiler. The difference for the function itself is not big. But the complexity of the linker operations and the size of the generated code varies greatly in favor of the GNU variant.

For the implementation on GNU systems we can add one more requirement. The address <code>%gs:0</code> represents is actually the same as the thread pointer. I.e., the content of the word addressed via <code>%gs:0</code> is the address of the very same location. The advantage is potentially big since we can access memory directly via the <code>%gs</code> register without loading the thread pointer first. The documentation for the initial and local exec model for x86 below shows the advantages.

3.4.3 SPARC specific

The SPARC ABI is virtually the same as the IA-32 ABI. Both were designed by Sun. The difference between 32-bit and 64-bit SPARC implementations is only the different size of variables containing pointers.

As for IA-32, the structure of the TCB is not specified. The gg7 register is used as the thread register containing tp_t . Accessing the dynamic thread vector with the thread register's help is implementation defined. Each element of the dtv_t is 4 bytes in size for the 32-bit SPARC and 8 bytes in size for 64-bit SPARC.

The TLS blocks of the modules present at startup time are allocated according to variant II of the data structure layout and the offsets are computed with the same formulas both, the 32- and the 64-bit, code.

 $tlsoffset_{1} = round(tlssize_{1}, align_{1})$ $tlsoffset_{m+1} = round(tlsoffset_{m} + tlssize_{m+1}, align_{m+1})$

for all m in $1 \le m \le M$ where M is the total number of modules.

The __tls_get_addr function has the same interface as on IA-32. The prototype is

extern void *__tls_get_addr (tls_index *ti);

where the type tls_index is defined as

```
typedef struct
{
    unsigned long int ti_module;
    unsigned long int ti_offset;
} tls_index;
```

Here as well the element names are given only for presentation purposes. They are not available outside the run-time environment.

Since the unsigned long int type has 4 bytes on 32-bit SPARC and 8 bytes on 64-bit SPARC systems the elements of tls_index have for both CPU versions the same size as elements of the GOT and therefore it is here also possible to define object of this type in the GOT data structure.

3.4.4 SH specific

The SH ABI was designed by Kaz Kojima to follow the design of variant I. There is not yet any support for 64-bit SH architectures. The __tls_get_addr function has the same interface as on SPARC:

```
extern void *__tls_get_addr (tls_index *ti);
```

where the type tls_index is defined as

```
typedef struct
{
    unsigned long int ti_module;
    unsigned long int ti_offset;
} tls_index;
```

As usual, the element names are given only for presentation purposes. They are not available outside the run-time environment.

The details for the currently supported SH ABIs differ from the SPARC, IA-32, and IA-64 code because of the architecture of the processor. The processor versions before SH-5 provide only very restricted addressing modes which allow only offsets with up to 12 bits. Since the compiler cannot make any assumptions on the layout and size of functions (and therefore the relative position of symbols) addresses of objects and functions cannot generally be computed at runtime. Instead addresses are stored in variables and the values are computed by the runtime linker at load time. This abolishes the need to define any TLS relocations for instructions. It is only necessary to define relocations for data object. This simplifies the TLS handling significantly since only very few new relocations are needed.

The code sequences to access TLS are fixed. No scheduling is allowed. It is not necessary with the SH implementation today since they do not feature sophisticated out-of-order execution.

3.4.5 Alpha specific

The Alpha ABI is a hybrid between the IA-64 and SPARC models. The thread-local storage data structures follow variant I above. The size of the TCB is 16 bytes where the first 8 bytes contain the pointer to the dynamic thread vector. The other 8 bytes are reserved for the implementation.

The TLS blocks for all modules present at startup time (i.e. those which cannot be unloaded) are created consecutively following the TCB. The $tlsoffset_x$ values are computed as follows:

$$tlsoffset_1 = round(16, align_1)$$

 $tlsoffset_{m+1} = round(tlsoffset_m + tlssize_m, align_{m+1})$

for all m in $1 \le m \le M$ where M is the total number of modules.

The __tls_get_addr function is defined as for SPARC,

extern void *__tls_get_addr (tls_index *ti);

The thread pointer is held in the thread's process control block. This value is accessed via the PALcode entry point PAL_rduniq.

3.4.6 x86-64 specific

The x86-64 ABI is virtually the same as the IA-32 ABI. The difference is mainly in different size of variables containing pointers and that it only provides one variant which closely matches the IA-32 GNU variant.

Instead of segment register \gs it uses the \fs segment register. Accessing the dynamic thread vector with the thread register's help is implementation defined. Each element of the dtv_t is 8 bytes in size.

The TLS blocks of the modules present at startup time are allocated according to variant II of the data structure layout and the offsets are computed with the same formulas.

 $tlsoffset_{1} = round(tlssize_{1}, align_{1})$ $tlsoffset_{m+1} = round(tlsoffset_{m} + tlssize_{m+1}, align_{m+1})$

for all m in $1 \le m \le M$ where M is the total number of modules.

The __tls_get_addr function has the same interface as on IA-32. The prototype is

extern void *__tls_get_addr (tls_index *ti);

where the type tls_index is defined as

```
typedef struct
{
    unsigned long int ti_module;
    unsigned long int ti_offset;
} tls_index;
```

Here as well the element names are given only for presentation purposes. They are not available outside the run-time environment.

3.4.7 s390 specific

The s390 ABI uses variant II of the thread-local storage data structures. The size of the TCB does not matter for the ABI. The thread pointer is stored in access register %a0 and needs to get extracted into a general purpose register before it can be used as an address. One way to get the thread pointer from %a0 to, for example, %r1 is by use of the ear instruction:

ear %r1, %a0

The TLS blocks of the modules present at startup are allocated according to variant II of the data structure layout and the offsets are computed with the same formulas. The $tlsoffset_i$ values must be subtracted from the thread register value.

> $tlsoffset_1 = round(tlssize_1, align_1)$ $tlsoffset_{m+1} = round(tlsoffset_m + tlssize_{m+1}, align_{m+1})$

for all m in $1 \le m < M$ where M is the total number of modules.

The s390 ABI is defined to use the __tls_get_offset function instead of the __tls_get_addr function used in other ABIs. The prototype is:

unsigned long int __tls_get_offset (unsigned long int offset);

The function has a second, hidden parameter. The caller needs to set up the GOT register %r12 to contain the address of the global offset table of the caller's module. The offset parameter, when added to the value of the GOT register, yields the address of a tls_index structure located in the caller's global offset table. The type tls_index is defined as

```
typedef struct
{
    unsigned long int ti_module;
    unsigned long int ti_offset;
} tls_index;
```

The return value of __tls_get_offset is an offset to the thread pointer. To get the address of the requested variable the thread pointer needs to be added to the return value. The use of __tls_get_offset might seem more complicated than the standard __tls_get_addr but for s390 the use of __tls_get_offset allows for better code sequences.

3.4.8 s390x specific

The s390x ABI is a close match to the s390 ABI. The thread-local storage data structures follows variant II. The size of the TCB does not matter for the ABI. The thread pointer is stored in the pair of access registers %a0 and %a1 with the higher 32 bits of the thread pointer in %a0 and the lower 32 bits in %a1. One way to get the thread pointer into e.g. register %r1 is to use the following sequence of instructions:

ear %r1,%a0
sllg %r1,%r1,32
ear %r1,%a1

The TLS block allocation of the modules present at startup uses the same formulas for $tlsoffset_m$ as s390 and the s390x ABI uses the same __tls_get_offset interface as s390.

4 TLS Access Models

The document so far already mentioned two different ways to access thread-local storage, the dynamic and the static model. These are the basic differentiations of the TLS access models. Different models, falling in one of these two categories, are used to provide as much performance as possible. The ABIs covered in this document define four different access models. The ABIs for other platforms might define additional models.

All models have in common that the dynamic linker at startup-time or when a module gets loaded dynamically has to process all the relocations related to thread-local storage. Processing of none of these relocations can be deferred; just as any other relocation for variables (instead of function calls) they must be processed right away.

When performing a relocation for STT_TLS symbol the result is a module ID and a TLS block offset. For relocations or normal symbols the result would be the address of the symbol. The module ID and TLS block offset are then stored in the GOT. The text segment cannot be modified and therefore the code generated by the compiler and linker has instructions which read the values from the GOT.

4.1 General Dynamic TLS Model

The general dynamic TLS model is the most generic. Code compiled with it can be used everywhere and it can access variables defined anywhere else. Compilers will by default generate code with this model and only use a more restrictive model when explicitly told to do so or when it can safely use another model without limiting the generality.

The generated code for this model does not assume that module number nor variable offset is known at link-time (leave alone compile-time). The values for the module ID and the TLS block offset are determined by the dynamic linker at run-time and then passed to the __tls_get_addr function in an architecture-specific way. The __tls_get_addr function upon return has computed the address of the variable for the current thread.

The size of the code to implement this model and the time needed at run-time for relocation and in the code to compute the address makes it necessary to avoid this model whenever possible. If both the module ID and the TLS block offset or even only the module ID are known better ways are available.

Since in this model the __tls_get_addr function is called to calculate the variable address it is possible to defer allocating the TLS block with the techniques described above. If the linker is changing the code to something more efficient this could be a model which does not allow deferred allocation.

In the following sections the code shown is determining a address of a thread-local variable x:

```
extern __thread int x;
```

&Χ;

4.1.1 IA-64 General Dynamic TLS Model

Since the IA-64 version of the __tls_get_addr function is expecting the module ID and the TLS block offset as parameters the code sequence for the general dynamic TLS model on IA-64 has to load these two values in the parameter registers out0 and out1. The result will be in the result register ret0.

It is important to know that the IA-64 ABI does **not** provide provisions for linker relaxation. Once code is generated for a certain model the linker cannot help even if it could find out that the model is not optimal. It is therefore important that the compiler (sometimes guided by the programmer) generates the right code.

In the code sequences the instructions get assigned addresses of offsets. For IA-64 these only help referring to the instructions easier. The compiler can freely decide to rearrange them.

General Dynamic Model Code Sequence	Initial Relocation Symbol
0x00 mov loc0=gp	
0x06 addl t1=@ltoff(@dtpmod(x)),gp	R_IA_64_LTOFF_DTPMOD22 x
<pre>0x0c addl t2=@ltoff(@dtprel(x)),gp</pre>	R_IA_64_LTOFF_DTPREL22 x
<pre>;; 0x10 ld8 out0=[t1] 0x16 ld8 out1=[t2] 0x1c br.callrp=_tls_get_addr ;; 0x20 mov gp=loc0</pre>	
	Outstanding Relocations
GOT[m]	R_IA_64_DTPMOD64LSB x
GOT[n]	R_IA_64_DTPREL64LSB x

The instruction at address 0×0.6 determines the address of the GOT entry generated for the @ltoff(@dtpmod(x)) expression. The linker puts the 22-bit offset of the entry from the gp register in the instruction and creates a new GOT entry, GOT[m] in the example, which gets filled at run-time by the dynamic linker. For this the dynamic linker has to process the R_IA_64_DTPMOD64LSB relocation to determine the module ID for the module containing the symbol x (on platforms using big-endian the relocation would be R_IA_64_DTPMOD64MSB).

Similarly the instruction at address $0 \times 0c$ is handled. The assembler handles the @ltoff(@dtprel(x)) expression by storing gp-relative offset of the GOT entry in the instruction and allocating a new GOT entry. The dynamic linker stores at run-time in this GOT entry, GOT[n] (where n does not have to have any relation to m), the offset of the variable x in the TLS block of the module the variable was found in. The value is determined by processing the R_IA_64_DTPREL64LSB relocation attached to this GOT entry (on big-endian systems it would be R_IA_64_DTPREL64MSB).

The remainder of the generated code is straight-forward. The GOT values are loaded with the two ld8 instructions and stored in the parameter registers for the following call to the function __tls_get_addr. We have seen the prototype of this function above and it should be obvious to see that it matches the use in the code here.

Upon return the computed address of the thread-local variable x is stored in the register ret0.

4.1.2 IA-32 General Dynamic TLS Model

The IA-32 code sequence for the general dynamic model exists in two variants since the function __tls_get_addr is called differently as explained above. First the version following Sun's model:

General Dynamic Model Code Sequence	Initial Relocation Symbol
0x00 leal x@dtlndx(%ebx),%edx	R_386_TLS_GD_32 x
0x06 pushl %edx	R_386_TLS_GD_PUSH x
0x07 call x@TLSPLT	R_386_TLS_GD_CALL x
0x0c popl %edx	R_386_TLS_GD_POP x
0x0d nop	
	Outstanding Relocations
GOT[n]	R_386_TLS_DTPMOD32 x
GOT[n+1]	R_386_TLS_DTPOFF32 x

The __tls_get_addr function of the IA-32 ABI only takes one parameter which is the address of the tls_index structure containing the information. The R_386_TLS_GD_32 relocation created for the x@dtlndx (%ebx) expression instructs the linker to allocate such a structure in the GOT. The two entries required for the tls_index object must of course be consecutive (GOT[n] and GOT[n+1] in the example code above). These GOT locations get the relocations R_386_TLS_DTPMOD32 and R_386_TLS_DTPOFF32 associated with it. The order of the two GOT entries is determined by the order of the appropriate fields in the definition of tls_info.

The instruction at address 0x00 only computes the address of the first GOT entry by adding the offset from the beginning of the GOT which is known at link-time to the content of the GOT register %ebx. The result is stored in any of the available 32-bit registers. The example code above uses the %edx register but the linker is supposed to be able to handle any register used. The address is then passed to the __tls_get_addr function on the stack. The push1 and pop1 instruction perform this work. They get their own relocations so that the linker can recognize these instructions in case code relaxations are later possible.

The x@TLSPLT expression is the call to __tls_get_addr. It is not possible to simply write call __tls_get_addr@plt since this would provide the assembler no information about the associated symbol (x in this case) and so it would not be able to construct the correct relocation. This relocation, once more, is necessary for possible code relaxations.

After the function call the register %eax contains the address of the thread-local variable x. The nop instruction at address 0x0d is added here to create a code sequence which allows code relaxations to be performed. As we will see later some of the code

sequences used for other access models need more space.

The code sequence for the GNU variant is similar but significantly simpler:

Initial Relocation	Symbol
R_386_TLS_GD	Х
R_386_PLT32	tls_get_addr
Outstanding R	elocations
R_386_TLS_DTPMOD32	Х
R_386_TLS_DTPOFF32	Х
	R_386_TLS_GD R_386_PLT32 Outstanding R

The different calling convention for ___tls_get_addr reduces the code sequence by two instructions. The parameter is passed to the function in the %eax register. This is what the leal instruction at address 0x00 does. To signal that this instruction is for the GNU variant of the access model the syntax x@tlsgd(%ebx) is used. This creates the relocation R_386_TLS_GD instead of R_386_TLS_GD_32. The effect on the GOT is the same. The linker allocates two slots in the GOT and places the offset from the GOT register %ebx in the instruction. Note the form of the first operand of leal which forces the use of the SIB-form of this instruction, increasing the size of the instruction by one byte and avoiding an additional nop.

The call instruction also differs. There is no need for a special relocation and so ____tls_get_addr is called using the normal syntax for a function call.

4.1.3 SPARC General Dynamic TLS Model

The SPARC general dynamic access model is very similar to the IA-32 one. The __tls_get_addr function is called with one parameter which is a pointer to an object of type tls_index.

General Dynamic Model Code Sequence	Initial Relocation	Symbol
0x00 sethi %hi(@dtlndx(x)),%o0	R_SPARC_TLS_GD_HI22	х
0x04 add %o0,%lo(@dtlndx(x)),%o0	R_SPARC_TLS_GD_LO10	Х
0x08 add %17,%00,%00	R_SPARC_TLS_GD_ADD	Х
0x0c calltls_get_addr	R_SPARC_TLS_GD_CALL	Х
	Outstanding Relocation	ns, 32-bit
GOT [n]	R_SPARC_TLS_DTPMOD3	2 x
GOT[n+1]	R_SPARC_TLS_DTPOFF3	2 x
	Outstanding Relocation	ns, 64-bit
GOT [n]	R_SPARC_TLS_DTPMOD6	4 x
GOT[n+1]	R_SPARC_TLS_DTPOFF6	4 x

The expression @dtlndx(x) causes the linker to create an object of type tls_info in the GOT. Due to SPARC's RISC architecture the offset has to be loaded in two

steps in the register %00. The @dtlndx(x) expression used with %hi() produces a R_SPARC_TLS_GD_HI22 relocation while the next instruction uses %lo() to get the lower 10 bits and this way creates the matching R_SPARC_TLS_GD_L010 relocation.

The offset so loaded is that of the first of two consecutive words in the GOT which the linker will add when creating an executable or shared object and which get the relocations R_SPARC_TLS_DTPMOD64 and R_SPARC_TLS_DTPOFF64 assigned. These relocations will instruct the dynamic linker to look up the thread-local symbol x and store the module ID of the module it is found in into the first word and the offset in the TLS block into the second word.

The add instruction at address 0x08 produces the final address. In this example the %17 register is expected to contain the GOT pointer. The linker is prepared to deal with any register, though, not only %17. The requirement is only that the GOT register must be the first register in the instruction. To locate the instruction a R_SPARC_TLS_GD_ADD relocation is added to the instruction.

The last instruction in the sequence is the call to __tls_get_addr which causes a R_SPARC_TLS_GD_CALL relocation to be added.

The code sequence must appear in the code as is. It is not possible to move the second add instruction in the delay slot of the call instruction since the linker would not recognize the instruction sequence.²

4.1.4 SH General Dynamic TLS Model

Accessing a TLS variable in the general dynamic model is simply the concatenation of the code to access a global variable and a function call. The global variable contains the offset of the address TLS variable, a value determined by the linker. The called function is __tls_get_addr.

General Dynamic Model Code Sequence	Initial Relocation Symbol

	minutar recordention of moor
0x00 mov.l 1f,r4	
0x02 mova 2f,r0	
0x04 mov.l 2f,r1	
0x06 add r0,r1	
0x08 jsr @r1	
0x0a add r12,r4	
0x0c bra 3f	
0x0e nop	
.align 2	
1: .long x@tlsgd	R_SH_TLS_GD_32 x
2: .longtls_get_addr@plt	
3:	
	Outstanding Relocations
GOT [n]	R_SH_TLS_DTPMOD32 x
GOT[n+1]	R_SH_TLS_DTPOFF32 x

²This is at least what Sun's documentation says and apparently how Sun's linker works. Given the relocations which show exactly what the instructions do this seems not really necessary.

The value stored in the word labeled with 1: contains the link-time constant offset of the first of two GOT entries which make up the tls_index object. The complete address of the object will be computed in the instruction at offset $0 \times 0a$. The second and third instruction compute the address of __tls_get_addr with the usual code sequence. In the instruction at offset 0×08 the function is then called and it returns in r0 the result. Note that the add instruction at offset $0 \times 0a$ is executed in the branch delay slot. After __tls_get_addr returns all that is necessary is to skip over the data.

It is worth mentioning that this code is fairly expensive. Each and every access to a TLS variable in the general dynamic model requires four words of data and two additional instructions to skip over the data placed in the middle of the text segment.

4.1.5 Alpha General Dynamic TLS Model

The Alpha general dynamic access model is similar to that for IA-32. The __tls_get_addr function is called with one parameter which is a pointer to an object of type tls_index.

General Dynamic Model Code Sequence	Initial Relocation	Symbol
0x00 lda \$16,x(\$gp) !tlsgd!1	R_ALPHA_TLSGD	X
0x04 ldq \$27,tls_get_addr(\$gp)!literal!1	R_ALPHA_LITERAL	tls_get_addr
0x08 jsr \$26,(\$27),0 !lituse_tlsgd!1	R_ALPHA_LITUSE	4
0x0c ldah \$29,0(\$26) !gpdisp!2	R_ALPHA_GPDISP	4
0x10 lda \$29,0(\$29) !gpdisp!2		
	Outstanding	Relocations
GOT[n]	R_ALPHA_DTPMOD64	X
GOT[n+1]	R_ALPHA_DTPREL64	Х

The relocation specifier <code>!tlsgd</code> causes the linker to create an object of type <code>tls_info</code> in the GOT. The address of this object is loaded into the first argument register <code>\$16</code> with the <code>lda</code> instruction. The rest of the sequence is the standard call sequence for a function, except that <code>!lituse_tlsgd</code> is used instead of <code>!lituse_jsr</code>. The reason for this will become apparent when relaxation is discussed.

4.1.6 x86-64 General Dynamic TLS Model

The x86-64 general dynamic access model is very similar to the IA-32 GNU variant. The __tls_get_addr function is called with one parameter which is a pointer to an object of type tls_index.

General Dynamic Model Code Sequence	Initial Relocation	Symbol
0x00 .byte 0x66		
0x01 leaq x@tlsgd(%rip),%rdi	R_X86_64_TLSGD	Х
0x08 .word 0x6666		
0x0a rex64		
0x0b calltls_get_addr0plt	R_X86_64_PLT32	tls_get_addr

	Outstanding Reloc	ations
GOT[n]	R_X86_64_DTPMOD64	Х
GOT[n+1]	R_X86_64_DTPOFF64	Х

The __tls_get_addr function of the x86-64 ABI only takes one parameter which is the address of the tls_index structure containing the information. The R_X86_64_TLSGD relocation created for the x@tlsgd(%rip) expression instructs the linker to allocate such a structure in the GOT. The two entries required for the tls_index object must of course be consecutive (GOT[n] and GOT[n+1] in the example code above). These GOT locations get the relocations R_X86_64_DTPMOD64 and R_X86_64_DTPOFF64 associated with it.

The instruction at address 0×00 only computes the address of the first GOT entry by adding the PC relative address of the beginning of the GOT which is known at linktime to the current instruction pointer. The result is passed via the %rdi register to the __tls_get_addr function. Note the instruction must be preceded by a data16 prefix and immediately followed by the call instruction at offset 0x08. The call instruction has to be preceded by two data16 prefixes and one rex64 prefix to increase the total size of the whole sequence to 16 bytes. Prefixes and not no-op instructions are used since the former have no negative impact in the code.

4.1.7 s390 General Dynamic TLS Model

For the s390 general dynamic access model the compiler has to set up the GOT register %r12 before it can call __tls_get_offset. The __tls_get_offset function gets one parameter which is a GOT offset to an object of type tls_index. The return value of the function call has to be added to the thread pointer to get the address of the requested variable.

General Dynamic Model Code Sequence	Initial Relocation Symbol
l %r6,.L1L0(%r13)	
ear %r7,%a0	
l %r2,.L2L0(%r13)	
bas %r14,0(%r6,%r13)	R_390_TLS_GDCALL x
la %r8,0(%r2,%r7) # %r8 = &x	
.LO: # literal pool, address in %r13	
.L1: .longtls_get_offset@pltL0	
.L2: .long x@tlsgd	R_390_TLS_GD32 x
	Outstanding Relocations
GOT[n]	R_390_TLS_DTPMOD x
GOT[n+1]	R_390_TLS_DTPOFF x

The R_390_TLS_GD32 relocation created for the literal pool entry x@tlsgd instructs the linker to allocate a tls_index structure in the GOT, occupying two consecutive GOT entries. These two GOT entries have the relocations R_390_TLS_DTPMOD and R_390_TLS_DTPOFF associated with them.

The R_390_TLS_GDCALL relocation tags the instruction to call __tls_get_offset. This instructions is subject to TLS model optimization. The tag is necessary because the linker needs to known the location of the call to be able to replace it with an instruction of a different TLS model. How the instruction tag is specified in the assembler syntax is up to the assembler implementation.

The instruction sequence is divided into four parts. The first part extracts the thread pointer from %a0 and loads the branch offset to __tls_get_offset. The first part can be reused for other TLS accesses. A second TLS access doesn't have to repeat these two instruction, but can use %r6 and %r7 if these registers have not been clobbered between the two TLS accesses. The second part is the core of the TLS access. For every variable that is accessed by the general dynamic access model these two instruction have to be present. The first loads the GOT offset to the variables tls_index structure from the literal pool and the second calls __tls_get_offset. The third part uses the extracted thread pointer in %r7 and the offset in %r2 returned by the call to __tls_get_offset to perform an operation on the variable. In the example the address of x is loaded to register %r8. The compiler can choose any other suitable instruction to access x, for example a "1 %r8, 0 (%r2, %r7)" would load the content of x to %r8. That leaves room for optimizations in the compiler. The fourth part is the literal pool that needs to have an entry for the x@tlsgd offset.

All the instruction in the general dynamic access model for s390 can be scheduled freely by the compiler as long as the obvious data dependencies are fulfilled and the registers %r0 - %r5 do not contain any information that is still needed after the bas instruction (they get clobbered by the function call). Registers %r6, %r7 and %r8 are not fixed, they can be replaced by any other suitable register.

4.1.8 s390x General Dynamic TLS Model

The general dynamic access model for s390x is more or less a copy of the general dynamic model for s390. The main differences are the more complicated code for the thread pointer extraction, the use of the brasl instruction instead of the bas and the fact the s390x uses 64 bit offsets.

General Dynamic Model Code Sequence		Initial Relocation Syn	nbol
ear	%r7,%a0		
sllg	%r7,32		
ear	%r7,%al		
lg	%r2,.L1L0(%r13)		
bras	l %r14,tls_get_offset@plt	R_390_TLS_GDCALL	Х

The relocations R_390_TLS_GD64, R_390_TLS_DTPMOD and R_390_TLS_DTPOFF do the same as their s390 counterparts, only the bit size of the relocation target is 64 bit instead of 32 bit.

4.2 Local Dynamic TLS Model

The local dynamic TLS model is an optimization of the general dynamic TLS model. The compiler can generate code following this model if it can recognize that the threadlocal variable is defined in the same object it is referenced in. This includes, for instance, thread-local variables with file scope or variables which are defined to be protected or hidden (see the Generic ELF ABI specification for more information on this). We refer to these kind of variables here as protected.

Just as a reminder, a thread-local variable is defined by the module ID and the offset in the TLS block of that module. In the case of variables which are known to be found in the same object as the references the offsets are known at link-time. The module ID is not known (unless it is the main application in which case more optimizations can be performed). It is therefore still necessary to call __tls_get_addr to get the module ID and eventually allocate the TLS block. If the parameters for __tls_get_addr would make the function compute the start address of the TLS block by passing zero as the offset it is then possible to reuse this value many times to access many variables by adding the offset of the protected thread-local variable to the start address of the TLS block. The compiler can easily and efficiently generate such code.

But one must keep in mind that it is normally not really an advantage to use the local dynamic model if only one protected thread-local variable is used this way³. It would mean a call to __tls_get_addr as for the general dynamic model plus an additional addition to compute the address. But the equation changes if more than one variable is treated this way. We still have only one function call and every variable adds an addition. Because the difference between the general and the local dynamic model is not just replacing some instructions with a few others but instead generating quite different code, the optimization from the general to the local dynamic model cannot be performed by the linker. The compiler has to do it, perhaps with help from the programmer.

In the architecture specific description the examples implement something equivalent to this piece of code:

³For IA-64 it can be of advantage.

```
static __thread int x1;
static __thread int x2;
&x1;
&x2;
```

4.2.1 IA-64 Local Dynamic TLS Model

The instruction set of the IA-64 makes it possible that the code sequence to determine the address of one variable with the local dynamic model is shorter than the general dynamic model code sequence. In addition the variable offset does not have to be computed by the dynamic linker and the GOT needs one less element.

Local Dynamic Model Code Sequence	Initial Relocation S	ymbol
0x00 mov loc0=gp		
<pre>0x06 addl t1=@ltoff(@dtpmod(x)),gp</pre>	R_IA_64_LTOFF_DTPMOD22	Х
0x0c addl out1=@dtprel(x),r0	R_IA_64_DTPREL22	Х
;;		
0x10 ld8 out0=[t1]		
0x16 br.callrp=_tls_get_addr		
;;		
0x20 mov gp=loc0		
	Outstanding Relocation	ıs
GOT[n]	R_IA_64_DTPMOD64LSB	Х

The difference to the general dynamic model is that it is not necessary to find the offset of the variable by adding the @ltoff(@dtprel(x)) value to gp and then load from this address. Instead the addl instruction at address $0 \times 0c$ is used to compute the offset directly (this is how loading an immediate value on IA-64 works). This all means that one less 1d8 instruction is needed in the second bundle and the compiler could fill the slot with something else.

This code sequence has one limitation, though. The offset in the TLS block has only 21 bits. If the amount of thread-local data exceeds 2^{21} bytes (2 MiBi) different code has to be used. Larger offsets must be loaded using the long move instruction which allows a full 64-bit offset to be loaded. In addition, the compiler could optimize the addl instruction further if it would be known that the thread-local data requirements don't exceed 2^{13} bytes (8 KiBi). The relocations used in these cases would be R_IA_64_DTPREL641 and R_IA_64_DTPREL14 respectively. Whatever the compiler chooses, there is normally no possibility for the linker to determine the best or necessary instruction so the selection should be up to the user with the help of compiler switches. The code sequence from the example above is a good compromise and useful as the default.

In case a function must access more than one protected thread-local variable the savings can be even larger. In this case the __tls_get_addr call is not used to compute the address of any variable but instead only to compute the address of the beginning of the TLS block.

Local Dynamic Model Code Sequence, II	Initial Relocation	Symbol
0x00 mov loc0=gp		
<pre>0x06 addl t1=@ltoff(@dtpmod(x1)),gp</pre>	R_IA_64_LTOFF_DTPMOD22	2 x1
0x0c mov out1=r0		
;;		
0x10 ld8 out0=[t1]		
0x16 br.callrp=_tls_get_addr		
;;		
0x20 mov gp=loc0		
0x26 mov r2=ret0		
;;		
0x30 addl loc1=@dtprel(x1),r2	R_IA_64_DTPREL22	x1
0x36 addl loc2=@dtprel(x2),r2	R_IA_64_DTPREL22	x2
	Outstanding Relocatio	ons
GOT[n]	R_IA_64_DTPMOD64LSB	х

The first part of the code is very similar to the previous code where only one variable was used. The only difference is that explicitly zero is passed to __tls_get_addr as the second parameter. This computes the beginning of the TLS block for the module x1 is found in, i.e., the module this code is in as well.

To complete the computations additional code is needed and it starts with saving the return value of the function call in a place where it can later be used (the register r2). Finally we see the actual code to compute the variable addresses. It is very simple since we only have to add the offset of the variable to the base address of the TLS block. The offset is an immediate value known at link-time replaced in the code with the R_IA_64_DTPREL22 relocation. This relocation is, just as in the code above, a compromise between size and flexibility. Here as well the compiler could use the short add instruction or the long move instruction.

4.2.2 IA-32 Local Dynamic TLS Model

The code sequence for the local dynamic model is not providing any advantage over the general dynamic model unless more than one variable is used. It is easy to see why. The code to call __tls_get_addr does not change at all since it only computes the address of the GOT entry. The GOT entry must consists of two words even though the ti_offset word is known at link-time. In case more than one variable is needed there is an advantage in using this model. The following is the code sequence for Sun's variant.

Local Dyna	mic Model Code Sequence	Initial Relocation	Symbol
0x00 leal	x1@tmdnx(%ebx),%edx	R_386_TLS_LDM_32	x1
0x06 push	l %edx	R_386_TLS_LDM_PUS	H x1
0x07 call	x1@TLSPLT	R_386_TLS_LDM_CAL	L x1
0x0c popl	%edx	R_386_TLS_LDM_POP	x1
0x10 movl 0x15 addl	\$x1@dtpoff,%edx %eax,%edx	R_386_TLS_LDO_32	x1

	\$x2@dtpoff,%edx %eax,%edx	R_386_TLS_LDO_32	x2
		Outstanding Relocati	ons
GOT[n]		R_386_TLS_DTPMOD32	x1

Т

The x1@tmdnx(%ebx) expression in the first instruction instructs the assembler to generate a R_386_TLS_LDM_32. This in turn will tell the linker to create a special tls_index object on the GOT where the ti_offset element is zero. This is why in the code above there is only one outstanding relocation for the GOT. The ti_module element will be filled with the module ID of the module the code is in when it processes the R_386_TLS_DTPMOD32 relocation.

When the call to __tls_get_addr call returns the eax register contains the address of the TLS block of the module the code is in for the current thread. All that is needed is to complete the address computation by adding the variable offsets. The instructions at address 0x10 and 0x15 compute the address of the variable x1 by adding the offset to the eax register content. For this the expression \$x1@dtpoff is used which generates a relocation of type R_386_TLS_LDO_32. This relocation reference the variable x1 and its offset can be computed by the linker and filled in the instruction.

Using a second variable requires only the repetition of the addition which is less work than the function call and although two variables are used only one tls_index element is created in the GOT.

The advantages are even more obvious in the code sequence for the GNU variant.

	Local Dynamic Model Code Sequence	Initial Relocation	Symbol
	0x00 leal x1@tlsldm(%ebx),%eax	R_386_TLS_LDM	x1
	0x06 calltls_get_addr0plt	R_386_PLT32	tls_get_addr
	 0x10 leal x1@dtpoff(%eax),%edx	R_386_TLS_LDO_32	x1
			0
	0x20 leal x20dtpoff(%eax),%edx	R_386_TLS_LDO_32	x2
Outstanding			elocations
	GOT[n]	R_386_TLS_DTPMOD32	x1

The computation of the base address in the TLS follows the Sun variant, along with the improvements due to the calling conventions of ___tls_get_addr. The GOT contains one special tls_index entry with the ti_offset element being zero. The only differences are that the expression xl@tlsldm(%ebx) is used for the address of the GOT entry. The expression is handled just like xl@tmdnx(%ebx) except that the relocation which is created for the instruction is R_386_TLS_LDM instead of R_386_TLS_LDM_32. But the calling convention is not the only advantage. The instructions to compute the final addresses are optimized as well. Using the power of the leal instruction the two instructions needed in Sun's variant can be folded in one. The relocation for the instruction remains the same. But this is not all. If instead of computing the address of the variable the value of it has to be loaded one simply uses

```
movl x1@dtpoff(%eax),%edx
```

This instruction would get the same relocation as the original leal instruction. Storing something in such a variable works exactly the same way.

As long as the base address of the TLS block is kept around in a register loading, storing, or computing the address of a protected thread-local variable is a matter of one instruction.

4.2.3 SPARC Local Dynamic TLS Model

For SPARC as for IA-32 the local dynamic model does not provide any advantage when only one variable is used. The disadvantage is even bigger for SPARC due to the nature of the RISC instruction set. If more than one variable is used the generated code could look like this:

Local Dynamic Model Code Sequence	Initial Relocation	Symbol
0x00 sethi %hi(@tmdnx(x1)),%o0	R_SPARC_TLS_LDM_HI22	x1
0x04 add %00,%lo(@tmndx(x1)),%00	R_SPARC_TLS_LDM_LO10	x1
0x08 add %17,%00,%00	R_SPARC_TLS_LDM_ADD	x1
0x0c calltls_get_addr	R_SPARC_TLS_LDM_CALL	x1
0x10 sethi %hix(@dtpoff(x1)),%l1	R_SPARC_TLS_LDO_HIX2	2 x1
0x14 xor %11,%lox(@dtpoff(x1)),%l1	R_SPARC_TLS_LDO_LOX2	2 x1
0x18 add %o0,%l1,%l1	R_SPARC_TLS_LDO_ADD	x1
0x20 sethi %hix(@dtpoff(x2)),%12	R_SPARC_TLS_LDO_HIX2	2 x2
0x24 xor %12,%lox(@dtpoff(x2)),%12	R_SPARC_TLS_LDO_LOX2	2 x2
0x28 add %o0,%12,%12	R_SPARC_TLS_LDO_ADD	x2
	Outstanding Relocation	ns, 32-bit
GOT [n]	R_SPARC_TLS_DTPMOD32	2 x1
	Outstanding Relocation	ıs, 64-bit
GOT[n]	R_SPARC_TLS_DTPMOD64	k x1

The first four instructions are basically equivalent to the code sequence used for the general dynamic model. But instead of using <code>@dtlndx(x)</code> to generate a <code>tls_index</code> entry for symbol x this code uses <code>tmndx(x1)</code> which creates a special kind of index which refers to the current module (which contains x1) with an offset zero. The linker will create only one relocation for the object, depending on the platform either R_SPARC_TLS_DTPMOD32 or R_SPARC_TLS_DTPMOD64. The DTPREL relocation is not necessary.

The reason for this is that the offsets are loaded separately. The @dtpoff(x1)

expression is used to access the offset of the symbol x1. Using the two instructions at address 0x10 and 0x14 the complete offset is loaded and added to the result of the __tls_get_addr call in %00 to produce the result in %11. The @dtpoff(x1) expressions creates the relocations R_SPARC_TLS_LDO_HIX22 and R_SPARC_TLS_LDO_LOX22 for the %hix() and %lox() part respectively. The add instruction is marked with a R_SPARC_TLS_LDO_ADD relocation so that the linker can recognize it.

The benefit of using the local dynamic model is that for every additional variable only three new instructions have to be added and no additional GOT entries or runtime relocations. Altogether, it **might** be even preferable to use this model even for one variable if the run-time overhead of processing the run-time relocations should be avoided.

4.2.4 SH Local Dynamic TLS Model

As for the other architectures the code generated for the local dynamic model in SH differs from the general dynamic model in that for the first local symbol which is looked up additional efforts are necessary. The code sequence for the second and all later lookups is much cheaper which is especially true for SH.

Local Dynam	ic Model Code Sequence	Initial Relocation	Symbol
2	2f,r0 2f,r1 r0,r1 @r1 r12,r4 3f	R_SH_TLS_LD_32	x1
3: mov.l mov.l	.Lp,rl r0,rl		
mov.l	.Lq,r1 r0,r1		
.Lp: .long .Lp: .long	1	R_SH_TLS_LDO_32 R_SH_TLS_LDO_32	
		Outstanding Relo	cations
GOT[n]		R_SH_TLS_DTPMOD3	32 x1

The first seven instruction are equivalent to those in the generic dynamic model. Only this time the symbol looked up is special as it has the offset zero in the module's TLS data segment. This is identical to what is done on SPARC and IA-32. The difference to the generic dynamic code is that only one of the two GOT slots needed has a relocation attached. The tiloffset field is always zero. Once these preliminaries are over the code to determine the address of the local variables is simply. It consists of loading the linktime-constant offset of the variable in the TLS segment and adding to it the earlier found address of the beginning of the TLS segment for module and the current thread.

Compared with the generic dynamic model code sequence a lookup of two variables saves three instructions, one GOT entry, and one function call. For three TLS variable lookups the benefit would be eight instructions, one data word, two GOT entries, and two function calls. It is easy to see that choosing the local dynamic model pays off whenever more than one variable is in play.

It is worth noting that in this code sequence the allocation of the memory for the offsets for the variables, marked by the labels . Lp and . Lq, can be delayed and eventually combined with other data (as in the example code above). The mov.l and add instructions do not have to be touched again after they have been created. Optimizations of the local dynamic model to the local exec model do not touch these instructions. Therefore they can be moved around freely by the compiler, they need not have a fixed relative position to the data.

4.2.5 Alpha Local Dynamic TLS Model

For Alpha as for IA-32 the local dynamic model does not provide any advantage when only one variable is used. If more than one variable is used the generated code could look like this:

Local Dynamic Model Code Seque	Initial Relocation	Symbol	
0x00 lda \$16,x(\$gp) !tlsl	dm!1	R_ALPHA_TLSLDM	Х
0x04 ldq \$27,tls_get_addr(\$gp)!literal!1	R_ALPHA_LITERAL	tls_get_addr
0x08 jsr \$26,(\$27),0 !litu	se_tlsldm!1	R_ALPHA_LITUSE	5
0x0c ldah \$29,0(\$26) !gpdi	sp!2	R_ALPHA_GPDISP	4
0x10 lda \$29,0(\$29) !gpdi	sp!2		
 0x20 lda \$1,x1(\$0) !dtpr	el	R_ALPHA_DTPREL16	x1
0x30 ldah \$1,x2(\$0) !dtpr	elhi	R_ALPHA_DTPRELHI	x2
0x34 lda \$1,x2(\$1) !dtpr	ello	R_ALPHA_DTPRELLO	x2
0x40 ldq \$1,x3(\$gp) !gotd 0x44 addq \$0,\$1,\$1	prel	R_ALPHA_GOTDTPREL	x3
	Outstanding Relo	cations	
GOT[n]		R_ALPHA_DTPMOD64	Х

The instructions between 0x00 and 0x14 are basically the same as the sequence used for the general dynamic model. The difference is that !tlsldm is used instead of !tlsgd, which creates a tls_index entry for the current object with a zero offset.

The offset is added later with one of the dtprel relocations. For this we have three choices of code generation options depending on the expected size of the TLS data segment. The sequence at 0x20 is good for a 15 bit positive displacement (32 KiB); the sequence at 0x30 is good for a 31 bit positive displacement (2 GiB); and the

final sequence at 0x40 is good for a 64 bit displacement.

4.2.6 x86-64 Local Dynamic TLS Model

Similarly to IA-32 and SPARC this access model has no advantage over global dynamic model if there is just one local variable accessed this way.

Local Dynamic Model Code Sequence	Initial Relocation	Symbol
0x00 leaq x1@tlsld(%rip),%rdi 0x07 call _tls_get_addr@plt	R_X86_64_TLSLD R_X86_64_PLT32	x1 tls_get_addr
<pre> 0x10 leaq x1@dtpoff(%rax),%rcx</pre>	R_X86_64_DTPOFF32	x1
 0x20 leaq x20dtpoff(%rax),%r9	R_X86_64_DTPOFF32	x2
Outstanding Relocations		elocations
GOT[n]	R_X86_64_DTPMOD64	x1

The first two instructions are basically equivalent to the code sequence used for the general dynamic model, although lack any padding. The two instructions must be consecutive. Instead of using xl@tlsgd(%rip) to generate a tls_index entry for symbol x1 this code uses xl@tlsld(%rip) which creates a special kind of index which refers to the current module (which contains x1) with an offset zero. The linker will create only one relocation for the object, R_X86_64_DTPMOD64. The R_X86_64_DTPOFF64 relocation is not necessary.

The reason for this is that the offsets are loaded separately. The x1@dtpoff expression is used to access the offset of the symbol x1. Using the instruction at address 0x10 the complete offset is loaded and added to the result of the __tls_get_addr call in %rax to produce the result in %rcx. The x1@dtpoff expression creates the R_X86_64_DTPOFF32 relocation. If instead of computing the address of the variable the value of it has to be loaded one simply uses

```
movq x1@dtpoff(%rax),%r11
```

This instruction would get the same relocation as the original leaq instruction. Storing something in such a variable works exactly the same way.

As long as the base address of the TLS block is kept around in a register loading, storing, or computing the address of a protected thread-local variable is a matter of one instruction.

The benefit of using the local dynamic model is that for every additional variable only three new instructions have to be added and no additional GOT entries or runtime relocations. Altogether, it **might** be even preferable to use this model even for one variable if the run-time overhead of processing the run-time relocations can be avoided.

4.2.7 s390 Local Dynamic TLS Model

The code sequence of the local dynamic TLS model for s390 does not provide any advantage over the general dynamic model if only a single variable is accessed. It is even slightly worse because an additional literal pool entry is needed (x@tlsldm and x@dtpoff instead of just x@tlsgd) that has to get loaded and added to the return value of the __tls_get_offset function call. The local dynamic model is much better than the global dynamic model if more than a single local variable is accessed because for every additional variable only a simple literal pool load is needed instead of a full blown function call.

Local Dynamic Model Code Sequence	Initial Relocation Symbol
l %r6,.L1L0(%r13)	
ear %r7,%a0	
l %r2,.L2L0(%r13)	
bas %r14,0(%r6,%r13)	R_390_TLS_LDCALL x1
la %r8,0(%r2,%r7)	
l %r9,.L3L0(%r13)	
la %r10,0(%r10,%r8)	
l %r9,.L4L0(%r13)	
la %r10,0(%r10,%r8)	
.L0: # literal pool, address in %r13	
.L1: .longtls_get_offset@pltL0	
.L2: .long x1@tlsldm	R_390_TLS_LDM32 x1
.L3: .long x10dtpoff	R_390_TLS_LD032 x1
.L4: .long x2@dtpoff	R_390_TLS_LD032 x2
	Outstanding Relocations
GOT[n]	R_390_TLS_DTPMOD x1

As for the IA-32 local dynamic TLS model semantic the x1@tlsldm expression in the literal pool instructs the assembler to emit a R_390_TLS_LDM32 relocations. The linker will create a special tls_index object on the GOT for it with the ti_offset element set to zero. The ti_module element will be filled with the module ID of the module the code is in when it processes the R_390_TLS_LDM32 relocation. The literal pool entries x1@dtpoff and x2@dtpoff are translated by the assembler into R_390_TLS_LDO32 relocations. The linker will calculate the offsets for x1 and x2 in the TLS block for the module and will write them to the literal pool.

The instruction sequence is divided into four parts. The first part is analog to the first part of the general dynamic model. The second part calls __tls_get_offset with the GOT offset to the special tls_index object created through the x@tlsldm entry in the literal pool. The GOT register %r12 has to be set up before the call. After the third instruction in the second part of the code sequence %r8 contains the address of

the thread local memory for the module the code is in. Part three of the code sequence shows how the addresses of the thread local variable x1 and x2 are calculated. Part four shows the literal pool entries needed by the code sequence.

All the instruction of the local dynamic code sequence can be scheduled freely by the compiler as long as the obvious data dependencies are fulfilled and the function call semantic of the bas instruction is taken into account.

4.2.8 s390x Local Dynamic TLS Model

The local dynamic access model for s390x is similar to the s390 version. The same differences as between the two general dynamic models for s390 vs. s390x are present. The extraction of the thread pointer requires three instruction instead of one, the branch to __tls_get_offset is done with the brasl instruction and the offsets have 64 bit instead of 32 bit.

Local I	Dynam	ic Model Code Sequence	Initial Relocation	Symbol
e	ear	%r7,%a0		
S	sllg	%r7,%r7,32		
e	ear	%r7,%al		
]	lg	%r2,.L1L0(%r13)		
k	brasl	%r14,tls_get_offset@plt	R_390_TLS_LDCALL	x1
]	la	%r8,0(%r2,%r7)		
]	lg	%r9,.L2L0(%r13)		
]	la	%r10,0(%r9,%r8) # %r10 = &x1		
]	lg	%r9,.L3L0(%r13)		
]	la	%r10,0(%r9,%r8) # %r10 = &x2		
	• • •			
.L0: #	# lite	eral pool, address in %r13		
.L1: .	.quad	x1@tlsldm	R_390_TLS_LDM64	x1
.L2:	.quad	x1@dtpoff	R_390_TLS_LDO64	x1
.L3: .	.quad	x2@dtpoff	R_390_TLS_LDO64	x2
			Outstanding Reloc	ations
GOT[n]]		R_390_TLS_DTPMO	D x1

4.3 Initial Exec TLS Model

A more restrictive optimization is usable if the variables accessed are known to be in one of the modules available and program start and if the programmer selects to use the static access model. The last condition means that the generated code will not use the __tls_get_addr function which means that deferred allocation of memory for the TLS blocks accessed this way is not possible. It would still be possible to defer allocation for dynamically loaded modules.

The idea behind the optimization is that after the dynamic linker loaded all modules referenced directly and indirectly by the executable (and some more like those named by LD_PRELOAD) each variable in the TLS block of any of those modules has a fixed offset from the TCB since all the memory for the initially loaded modules is required to be allocated consecutively. The offsets are computed using the architecture-specific formulas for $tlsoffset_m$ described in section 3.4 (where m is the module ID of the module the variable is found in) to which the offset of the variable in the TLS block is added.

The consequence of this optimization is that for each variable there would be a run-time relocation for a GOT entry which instructs the dynamic linker to compute the offset from the TCB. There is no need to compute the module ID. Therefore, coming from the general dynamic model, the number of run-time relocations is cut by half.

The code sequences in the following discussion implement a simple access to a variable x:

```
extern __thread int x;
&x;
```

4.3.1 IA-64 Initial Exec TLS Model

The initial exec model requires the code sequence to get the offset relative to the TCB from the GOT location the dynamic linker put it in and add this value to the thread pointer. Very short and simple.

Initial Exec Model Code Sequence	Initial Relocation Symbol
0x00 addl t1=0ltoff(0tprel(x)),gp	R_IA_64_LTOFF_TPREL22 x
;;	
0x10 ld8 t2=[t1]	
;;	
0x20 add loc0=t2,tp	
	Outstanding Relocations
GOT[n]	R_IA_64_TPREL64LSB x

The @ltoff(@tprel(x)) expression instructs the linker to create a R_IA_64_LTOFF_TPREL22 relocation which in turn requests the linker to create a GOT entry with a R_IA_64_TPREL64LSB relocation associated. This relocation is processed at program startup time by the dynamic linker to produce an offset relative to the TCB block (pointed to by the tp register) of the desired variable. The offset value only has to be loaded with the ld8 instruction at address 0x10 and then added to the value of the tp register to get the final address in the loc0 register.

The instructions can be freely mixed with other to enhance policy. Especially the handling of the tp register handling can be optimized.

4.3.2 IA-32 Initial Exec TLS Model

The IA-32 code for the initial exec model is very simple and fast. The only problem is locating the TCB block. The mechanism for this used by the platforms supported so far is to use the <code>%gs</code> segment register. Accessing memory at offset 0 with this segment register enables loading the TCB address. As always we handle Sun's version first.

Initial Exec Model Code Sequence	Initial Relocation Symbol
0x00 movl x@tpoff(%ebx),%edx	R_386_TLS_IE_32 x
0x06 movl %gs:0,%eax	
0x0c subl %edx,%eax	
	Outstanding Relocations
GOT[n]	R_386_TLS_TPOFF32 x

The assembler generates for the x@tpoff(%ebx) expressions a R_386_TLS_IE_32 relocation for the symbol x which requests the linker to generate a GOT entry with a R_386_TLS_TPOFF32 relocation. The offset of the GOT entry is then used in the instruction. The R_386_TLS_TPOFF32 relocation is processed at program startup time by the dynamic linker by looking up the symbol x in the modules loaded at that point. The offset is written in the GOT entry and later loaded by the instruction at address 0x00 in the %edx register.

The movl instruction at address 0×06 loads the thread pointer for the current thread in the seax register. This step eventually has to be adjusted to the method the platform is using to access the thread pointer.

Finally, the subl instruction computes the final address. Note that it is necessary to subtract the offset from the thread pointer. In variant II of the thread-local storage data structure which IA-32 uses the TLS blocks are located before the TCB.

This code sequence requires only three instructions and occupies 14 bytes just like the general dynamic model code sequence. It can be done better as the GNU variants shows. There are two different GNU variants, one for position independent code which uses GOT pointer and one for code without GOT pointer. The position independent variant:

Initial Exec Model Code Sequence, II	Initial RelocationSymbol
0x00 movl %gs:0,%eax	
0x06 addl x@gotntpoff(%ebx),%eax	R_386_TLS_GOTIE x
	Outstanding Relocations
GOT[n]	R_386_TLS_TPOFF x

This code sequence does basically the same except that the GOT value is added, not subtracted, it combines the loading from the GOT and the arithmetic in one instruction. The variant without GOT pointer is:

Initial Exec Model Code Sequence, III	Initial RelocationSymbol
Ovon movil sacio soav	

	x@indntpoff,%eax	R_386_TLS_IE	х
		Outstanding Relocat	ions
GOT [n]		R_386_TLS_TPOFF	х

This code sequence results in the same dynamic relocation, but in the instruction it resolves to the absolute address of the GOT slot, not its relative address from the start of GOT.

The GNU variants uses a relocation that computes the negative offset of the variable in the TLS block, rather than the positive offset. This is a significant advantage in that the offset may be embedded directly in a memory address (see below).

Thus to load the contents of x (rather than its address) with Sun's model the following code sequence is used.:

Initial Exec Model Code Sequence, IV	Initial Relocation Symbol
0x00 movl x@tpoff(%ebx),%edx	R_386_TLS_IE_32 x
0x06 movl %gs:0,%eax	
0x0c subl %edx,%eax	
0x0e movl (%eax),%eax	
	Outstanding Relocations
GOT[n]	R_386_TLS_TPOFF32 x

This is the same sequence as before with an additional load at the end. In constrast, the GNU sequences don't get longer. The position independent version looks like this:

Initial Exec Model Code Sequence, V	Initial RelocationSymbol
0x00 movl x@gotntpoff(%ebx),%eax	R_386_TLS_GOTIE x
0x06 movl %gs:(%eax),%eax	
	Outstanding Relocations
GOT[n]	R_386_TLS_TPOFF x

The TLS variant II has the static TLS immediately before the TCB and therefore negative offsets from the memory location pointed to by the %gs register directly access it. For the position dependent code the code looks like this:

Initial Exec Model Code Sequence, VI	Initial RelocationSymbol
0x00 movl x@indntpoff,%ecx	R_386_TLS_IE x
0x06 movl %gs:(%ecx),%eax	
	Outstanding Relocations
GOT[n]	R_386_TLS_TPOFF x

In the last sequence, if seax register is used instead of the secx above, the first instruction may be either 5 or 6 bytes long.

4.3.3 SPARC Initial Exec TLS Model

The SPARC initial exec code sequence given here relies on the GOT pointer in register %17 and the thread pointer in register %g7. With these registers available the code sequence is simple. We have two different versions, for 32- and 64-bit platforms, since we are loading a GOT entry from memory and this entry differs in size between the 32- and 64-bit machines.

Initial Exec N	Aodel Code Sequence, 32-bit	Initial Relocation	Symbol
0x00 sethi	%hi(@tpoff(x)),%o0	R_SPARC_TLS_IE_HI22	Х
0x04 or	%00,%lo(@tpoff(x)),%00	R_SPARC_TLS_IE_LO10	Х
0x08 ld	[%17+%00] , %00	R_SPARC_TLS_IE_LD	Х
0x0c add	%g7,%o0,%o0	R_SPARC_TLS_IE_ADD	Х
		Outstanding Relocatio	ns, 32-bit
GOT[n]		R_SPARC_TLS_TPOFF32	Х

The code loads the constant offset of the GOT entry in the %00 register. The @tpoff(x) operator creates the R_SPARC_TLS_IE_HI22 and R_SPARC_TLS_IE_LO10 relocations which instruct the linker to allocate the GOT entry and to attach a relocation of type R_SPARC_TLS_TPOFF32 to it. The 1d instruction then loads the GOT entry. To allow the linker to recognize the instruction a R_SPARC_TLS_IE_LD relocation is added. Finally the add instruction computes the address of x. The instruction is tagged with a R_SPARC_TLS_IE_ADD relocation. Note that the offset generate by the dynamic linker is expected to be negative so that it can be added to the thread pointer.

Initial Exec N	Aodel Code Sequence, 64-bit	Initial Relocation	Symbol
0x00 sethi	%hi(@tpoff(x)),%o0	R_SPARC_TLS_IE_HI22	х
0x04 or	%00,%lo(@tpoff(x)),%00	R_SPARC_TLS_IE_LO10	Х

0x08 ldx	[%17+%00] , %00	R_SPARC_TLS_IE_LDX	х
0x0c add	%g7,%o0,%o0	R_SPARC_TLS_IE_ADD	х
		Outstanding Relocations,	64-bit
GOT[n]		R_SPARC_TLS_TPOFF64	Х

The 64-bit version is basically identical except that the GOT entry is computed and loaded as a 64-bit value. The relocation used to tag the ld instruction also differs accordingly.

4.3.4 SH Initial Exec TLS Model

The initial exec code sequence provides no surprises. It is as simple as one can get it for a RISC machine with the limitations of the small offsets and a not directly usable thread register.

Initial Exec Model Code Sequence | Initial Relocation Symbol

Initial Exec Model Code Sequence	Initial Relocation Symbol
0x00 mov.l lf,r0	
0x02 stc gbr,r1	
0x04 mov.l @(r0,r12),r0	
0x06 bra 2f	
0x08 add r1,r0	
.align 2	
1: .long x@gottpoff	R_SH_TLS_IE_32 x
2:	
	Outstanding Relocations
GOT[n]	R_SH_TLS_TPOFF32 x

The offset of x relative to the thread pointer is loaded first. This as usual has to happen indirectly. The word with the label 1: had the only relocation of the code sequence associate. The linker will fill in the offset of the GOT entry which will contain the offset of the TLS variable in the static TLS block. The GOT entry will be filled by the dynamic linker. The instruction at offset 0×04 loads the value of the GOT entry into register r0 and then adds the value of the thread register to it. The thread register first.

For the initial exec code sequence it is once again important that it appears in the output as presented here. The linker has to find the instructions using the relocation generated by x@gottpoff.

4.3.5 Alpha Initial Exec TLS Model

The initial exec model requires that the thread pointer be loaded from the PCB into a general purpose register. It is expected that this should be done once at the beginning of the function and the value re-used after that. But for completeness, the PALcall is included in the example sequence.

Initial Exec Model Code Sec	quence	Initial Relocation System	mbol
0x00 call_pal PAL_rduni 0x04 mov \$0,\$tp	q		
 0x10 ldq \$1,x(\$gp) 0x14 addq \$tp,\$1,\$1	!gottprel	R_ALPHA_GOTTPREL	Х
		Outstanding Relocati	ions
GOT[n]		R_ALPHA_TPREL64	Х

The !gottprel relocation specifier directs the linker to create a GOT entry that contains an associated R_ALPHA_TPREL64 relocation. This relocation is processed at program startup by the dynamic linker to produce an offset relative to the TCB block for the desired variable. The offset only has to be loaded and added to the value of the thread pointer to obtain the absolute address.

4.3.6 x86-64 Initial Exec TLS Model

The x86-64 initial exec model code uses the fs segment register to locate the TCB. Accessing memory at offset 0 with this segment register enables loading the TCB address.

Initial Exec Model Code Sequence	Initial Relocation Symbol
0x00 movq %fs:0,%rax	
0x09 addq x@gottpoff(%rip),%rax	R_X86_64_GOTTPOFF x
	Outstanding Relocations
GOT[n]	R_X86_64_TPOFF64 x

The assembler generates for the x@gottpoff(%rip) expressions a R_X86_64_GOTTPOFF relocation for the symbol x which requests the linker to generate a GOT entry with a R_X86_64_TPOFF64 relocation. The offset of the GOT entry relative to the end of the instruction is then used in the instruction. The R_X86_64_TPOFF64 relocation is processed at program startup time by the dynamic linker by looking up the symbol x in the modules loaded at that point. The offset is written in the GOT entry and later loaded by the addq instruction.

To load the contents of x (rather than its address) an equally long sequence is available:

Initial Exec Model Code Sequence, II	Initial Relocation Symbol
0x00 movq x@gottpoff(%rip),%rax	R_X86_64_GOTTPOFF x
0x07 movq %fs:(%rax),%rax	

	Outstanding Relocation	ons
GOT[n]	R_X86_64_TPOFF64	х

4.3.7 s390 Initial Exec TLS Model

The code for the initial exec model is small and fast. The code has to get the offset relative to the thread pointer from the GOT and add it to the thread pointer. There are three different variants. The position independent variant with a small GOT (-fpic) is:

Initial Exec Model Code Sequence	Initial Relocation Symbol
ear %r7,%a0	
l %r9,x@gotntpoff(%r12	2) R_390_TLS_GOTIE12 x
la %r10,0(%r9,%r7) # %r	10 = &x
	Outstanding Relocations
GOT[n]	R_390_TLS_TPOFF32 x

The R_390_TLS_GOTIE12 relocation created for the expression x@gotntpoff causes the linker to generate a GOT entry with a R_390_TLS_TPOFF relocation. x@gotntpoff is replaced by the linker with the 12 bit offset from the start of the GOT to the generated GOT entry. The R_390_TLS_TPOFF relocation is processed at program startup time by the dynamic linker.

The position independent variant with a large GOT (-fPIC) is:

Initial Exec Model Code Sequence	Initial Relocation Symbo
ear %r7,%a0	
1 %r8,.L1L0(%r13)	
1 %r9,0(%r8,%r12)	R_390_TLS_LOAD x
la %r10,0(%r9,%r7) # %r10 = &x	
.L0: # literal pool, address in %r13	
.L1: .long x@gotntpoff	R_390_TLS_GOTIE32 x
	Outstanding Relocations
GOT[n]	R_390_TLS_TPOFF32 x

The R_390_TLS_GOTIE32 relocation does the same as R_390_TLS_GOTIE12, the difference is that the linker replaces the x@gotntpoff expression with a 32 bit GOT offset instead of 12 bit.

The variant without GOT pointer is:

Initial Exec Model Code Sequence	Initial Relocation Sym	bol
ear %r7,%a0		
1 %r8,.L1L0(%r13)		
1 %r9,0(%r8)	R_390_TLS_LOAD :	х
la %r10,0(%r9,%r7) # %r10 = &x		
.L0: # literal pool, address in %r13		
.L1: .long x@indntpoff	R_390_TLS_IE32	х
	Outstanding Relocation	IS
GOT[n]	R_390_TLS_TPOFF32	Х

The R_390_TLS_IE32 relocation instructs the linker to create the same GOT entry as for R_390_TLS_GOTIE{12, 32} but the linker replaces the x@indntpoff expression with the absolute address of the created GOT entry. This makes the variant without GOT pointer inadequate for position independent code.

4.3.8 s390x Initial Exec TLS Model

The initial exec model for s390x works like the initial exec model for s390. The position independent variant with a small GOT (-fpic) is:

Initial Exec	Model Code Sequence	Initial Relocation Syn	nbol
ear	%r7,%a0		
sllg	%r7,%r7,32		
ear	%r7,%al		
lg	%r9,x@gotntpoff(%r12)	R_390_TLS_GOTIE12	Х
la	%r10,0(%r9,%r7) # %r10 = &x		
		Outstanding Relocation	ons
GOT[n]		R_390_TLS_TPOFF32	х

The position independent variant with a large GOT (-fPIC) is:

Initial Exec Model Code Sequence	Initial Relocation Symbol	

	ear	%r7 , %a0		
	sllg	%r7,%r7,32		
	ear	%r7,%al		
	lg	%r8,.L1L0(%r13)		
	lg	%r9,0(%r8,%r12)	R_390_TLS_LOAD	х
	la	%r10,0(%r9,%r7) # %r10 = &x		
.L0:	# lit	teral pool, address in %r13		
.L1:	.qua	d x@gotntpoff	R_390_TLS_GOTIE64	х
			Outstanding Relocati	ons
GOT [n]		R_390_TLS_TPOFF64	х

The linker will replace x@gotntpoff for R_390_TLS_GOTIE64 with a 64 bit GOT offset. The variant without GOT pointer is:

Initial Exec Model Code Sequence	Initial Relocation Sy	mbol
ear %r7,%a0		
sllg %r7,%r7,32		
ear %r7,%al		
larl %r8,x@indntpoff	R_390_TLS_IEENT	х
lg %r9,0(%r8)	R_390_TLS_LOAD	х
la %r10,0(%r9,%r7) # %r10 = &x		
	Outstanding Relocat	ions
GOT[n]	R_390_TLS_TPOFF64	х

The R_390_TLS_IEENT relocations causes x@indntpoff to be replaced with the relative offset from the larl instruction to the GOT entry. Because the instruction is pc relative the variant without GOT pointer can be used in position independent code as well.

4.4 Local Exec TLS Model

Optimizations for the local dynamic model, similar to those the local dynamic model adds to the generic dynamic model, lead to the local exec model. Its use is even more restricted than that of the local dynamic model. It can only be used for code in the executable itself and to access variables in the executable itself.

Restricting the use to the executable means that just as for the local exec model that the TLS block can be addressed relative to the thread pointer. Restricting the variables to only those defined in the executable means that always the first TLS block, the one

for the executable, is used and therefore the size of all the other TLS blocks is irrelevant for the address computation. It also means that the linker knows when creating the final executable what the offset from the TCB is. The formula for the actual offset depends on the architecture but it consists of a sum or difference of the thread pointer, the offset of the first TLS block $tlsoffset_1$ and the offset of the variable in this TLS block $offset_x$. The result is known at link-time and is made available in the code as an immediate value.

The code in the architecture descriptions in the next sections implements something along the line of the following where the code must be in the executable itself:

static __thread int x;

&Χ;

4.4.1 IA-64 Local Exec TLS Model

The code sequence for this model is very simple. If the thread register value is maintained appropriately in a register suitable for the add instruction the code sequence consists of only one instructions for every new variable.

Local Exec Model Code Sequence	Initial Relocation	Symbol
0x00 ld8 r2=tp		
;;		
0x10 addl loc0=@tprel(x),r2	R_IA_64_TPREL22	Х
	Outstanding Relo	ocations

Beside preparing the add instruction by moving the thread pointer value in the r2 register all the code does is adding the constant offset to the thread pointer (the add instruction cannot directly use the tp register). The R_IA_64_TPREL22 relocation names the variable and the linker is performing determining $tlsoffset_1 + offset_x$. I.e., beside the offset of the variable in the TLS block only the alignment of the TLS block has an influence on the result.

As with the initial exec model the code sequence given here is one of three possible one. It allows handling of thread-local data up to 2^{21} bytes (2 MiBi). Optimization are possible for dealing with less than 2^{13} bytes (8 KiBi) or more then 2^{21} bytes in which case the relocations used are R_IA_64_TPREL14 and R_IA_64_TPREL641 respectively and the instruction is either a short add or a long move.

4.4.2 IA-32 Local Exec TLS Model

The IA-32 code sequence basically is only an addition of the offset which is available as an immediate value to the thread pointer. The way the thread pointer is determined might vary; in Sun's model it can be determined by loading at offset 0 from the %gs segment.

Local Exec Model Code Sequence | Initial Relocation Symbol

0x00	movl	\$x@tpoff,%edx	R_386_TLS_LE_32	x1
0x05	movl	%gs:0,%eax		
0x0b	subl	%edx,%eax		
			Outstanding Reloc	ations

The x@tpoff expression is used here not as an offset relative to the GOT but instead as an immediate value. For this the linker generates a R_386_TLS_LE_32 relocation which can be resolved by the linker. The value so determined is the positive offset of the variable in the TLS block. It is subtracted from the thread pointer value to lead to the final address of x in the %eax register. The GNU variant has again the advantage of being shorter.

Local Exec Model Code Sequence,	I Initial Relocation	Symbol
---------------------------------	----------------------	--------

	%gs:0,%eax x@ntpoff(%eax),%eax		X
		Outstanding Relocations	

Here the GNU variant uses a relocation that computes the negative offset of the variable in the TLS block, rather than the positive offset. This is a significant advantage in that the offset may be embedded directly in a memory address (see below).

Thus to load the contents of x (rather than its address) with Sun's model the following code sequence is used:

Local Exec Model Code Sequence III	Initial Relocation	Symbol
0x00 movl \$x@tpoff,%edx	R_386_TLS_LE_32	x1
0x05 movl %gs:0,%eax		
0x0b subl %edx,%eax		
0x0d movl (%eax),%eax		
	Outstanding Relo	ocations

This is the same sequence as before with an additional load at the end. In contrast, the GNU sequence does not get longer:

Local Exec Model Code Sequence, IV Initial Relocation Symbol

	• · · · ·	Outstanding Relo	ocations
0x06 movl x	@ntpoff(%eax),%eax	R_386_TLS_LE	х
0x00 movl %	gs:0,%eax		

If instead of computing the address of the variable we want to load from it or store in it the following "sequence" can be used. Note that in this case we use the x@ntpoff expression not as an immediate value but instead as an absolute address.

Local Exec Model Code Sequence, V	Initial Relocation	Symbol
0x00 movl %gs:x@ntpoff,%eax	R_386_TLS_LE	Х
	Outstanding Relocations	

The fact that the load and store operation is even simpler than the computation of the address is certainly astonishing at first. But the segment register handling is weird. One can think of the segment register %gs as a mean to move the zero address of the virtual address space to a different location. The new location once computed is directly accessible only to the CPU internals. This is why computing its address at user-level requires the additional requirement that the first word of the shifted address space contain the shift value or address.

4.4.3 SPARC Local Exec TLS Model

The SPARC local exec model code sequence is as easy as can get. It is just a matter of adding the offset, which is available as an immediate value, to the thread register value.

Local Exec Model Code Sequence	Initial Relocation Symbol
0x00 sethi %hix(@tpoff(x)),%o0	R_SPARC_TLS_LE_HIX22 x
0x04 xor %00,%lox(@tpoff(x)),%00	R_SPARC_TLS_LE_LOX10 x
0x08 add %g7,%o0,%o0	
	Outstanding Relocations

The hix(tpoff(x)) and lox(tpoff(x)) expressions cause the assembler to emit the R_SPARC_TLS_LE_HIX22 and R_SPARC_TLS_LE_LOX10 relocations which request the linker to fill the offset value in the instructions as immediate values. This loads the offset into the 00 register. The following add instruction requires that the offset here is negative. To compute the final address the offset is added to the value of the thread register %g7. The add instruction is **not** tagged with a relocation. The reason is that the linker will never have to recognize this instruction for relaxation since it does not get any simpler.

4.4.4 SH Local Exec TLS Model

As for the other architectures the local exec model code sequence is really simple. The main difference is that as for all SH code a data relocation is needed.

Local Exec Model Code Sequence Initial RelocationSymbol	Local Exec Model Code Sequence	Initial RelocationSymbol
---	--------------------------------	--------------------------

			Outstanding Reloca	ations
.Ln:	 .long	x@tpoff	R_SH_TLS_LE_32	Х
0x04	add	r1,r0		
0x02	stc	gbr,r1		
0x00	mov.l	.Ln,r0		

This code loads the two components of the address, the thread-pointer relative offset (known at linktime) and the thread pointer, in the registers r0 and r1 respectively and adds them. Since no more optimzation is possible from this code sequence the exact location of the word with the label . Ln is unimportant.

4.4.5 Alpha Local Exec TLS Model

The Alpha local exec model sequences are nice and tidy. There are three sequences to choose from, depending on the size of the TLS that the application expects. In the sequences below, it is expected that PAL_rduniq has been invoked, and the thread pointer copied to *stp*.

Local Exec Model Code Sequence		Initial Relocation Sy	mbol		
0x00	lda	\$1,x1(\$tp)	!tprel	R_ALPHA_TPREL16	x1
		\$1,x2(\$tp) \$1,x2(\$1)	!tprelhi !tprello	R_ALPHA_TPRELHI R_ALPHA_TPRELLO	x2 x2
	-	\$1,x3(\$gp) \$1,\$tp,\$1	!gottprel	R_ALPHA_GOTTPREL	хЗ
				Outstanding Relocat	ions

The first sequence is good for 32 KiB, the second sequence for 2 GiB, and the third for a full 64 bit displacement.

4.4.6 x86-64 Local Exec TLS Model

The x86-64 code sequence is similar to IA-32 GNU variant. It is only an addition of the offset which is available as an immediate value to the thread pointer. The thread pointer is loaded from offset 0 of the %fs segment.

Local Exec Model Code Sequence	Initial Relocation	Symbol
0x00 movq %fs:0,%rax		
0x09 leaq x@tpoff(%rax),%rax	R_X86_64_TPOFF32	Х
	Outstanding Relo	cations

To load a TLS variable instead of computing its address, the following sequence can be used:

Local Exec Model Code Sequence, II	Initial Relocation	Symbol
0x00 movq %fs:0,%rax		
0x09 movq x@tpoff(%rax),%rax	R_X86_64_TPOFF32	Х
	Outstanding Relocations	

or shorter:

Local Exec Model Code Sequence, III	Initial Relocation	Symbol
0x00 movq %fs:x@tpoff,%rax	R_X86_64_TPOFF32	Х
	Outstanding Relo	cations

4.4.7 s390 Local Exec TLS Model

The local exec model for s390 is only an addition of the offset which is available as an immediate value to the thread pointer. In general the offset can have 32 bit which requires a literal pool entry.

Local Exec Model Code Sequence	Initial Relocation	Symbol
ear %r7,%a0		
l %r8,.L1L0(%r13)		

```
la %r9,0(%r8,%r7) # %r9 = &x
...
.L0: # literal pool, address in %r13
.L1: .long x@ntpoff R_390_TLS_LE32 x
Outstanding Relocations
```

The linker resolves the R_390_TLS_LE32 relocation to a negative offset to the thread pointer.

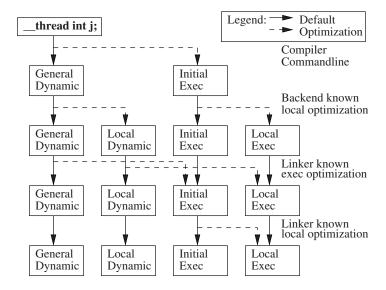
4.4.8 s390x Local Exec TLS Model

The local exec model for s390x differs to the s390 model only in the thread pointer extraction and the size of the offset.

Local	Exec	Model Code Sequence	Initial Relocation	Symbol
	ear	%r7,%a0		
	sllg	%r7,%r7,32		
	ear	%r7,%al		
	lg	%r8,.L1L0(%r13)		
	la	%r9,0(%r8,%r7) # %r9 = &x		
.L0:	# lit	teral pool, address in %r13		
.L1:	.qua	d x@ntpoff	R_390_TLS_LE64	Х
		Outstanding Relo	ocations	

5 Linker Optimizations

The thread-local storage access model are hierarchical in the way they can be used. The most generic model is the general dynamic model which can be used everywhere. The initial exec model can be used unconditionally when generating the executable itself. It can also be used if a shared object is not meant to be dynamically loaded. These two models already define a hierarchy. The other two models are special optimizations for either one of the more generic models if the definition is in the same module as the reference. Graphically the hierarchy and transitions between the access models can be represented like this:⁴



The diagram shows how a code sequence to access a thread-local variable can be optimized (or not) by compiler and linker. The solid lines indicate the default path taken from any position. The default is to always leave the code as it is. Optimization are indicated by the dashed lines.

Optimizations can have five different reasons:

- The programmer tells the compiler that the generated code is for an executable and not used in a shared object.
- The programmer tells the compiler that the generated code does not have to access variables in dynamically loaded code directly (using dlsym is OK).
- The compiler realizes that a thread-local variable is protected. I.e., the reference is in the same module as the definition.
- The linker knows whether an executable is created or an shared object. Executables (type ET_EXEC) fall into the first category as do Position Independent Executables (PIEs).

⁴This nice illustration was originally developed by Mike Walker.

• The linker knows whether a reference to thread-local variable from code in the executable is unconditionally satisfied by a definition in the executable itself. The definition need not be protected since the executable is always the first object in the symbol lookup path.

In the description of the access models for the architectures we already explained the prerequisites for the use of the model. In the following section we explain in detail how the code relaxations have to happen. This is not exactly trivial since there is not a 1:1 relationship between the instructions used in the code sequences and we have to handle differences in the sizes.

Of the architectures defined in this document so far only IA-32, SPARC, x86-64, Alpha, and SH have defined linker optimizations. Doing this for IA-64 would be very difficult to say the least. Code generation for IA-64 ideally has to move the bundles given in the code sequences as far away from each other as possible to increase parallelism. But this means that locating the instructions which belong together is everything but trivial. Not even tagging the instructions with relocations would work since multiple code sequences could be merged together to load from or store in multiple thread-local variables at once. Only very complicated flow analysis could reveal the individual code sequences and nothing like this is current planned.

The architectures which define optimizations require that the compiler emits code sequences as described. This, together with the relocations tagging the instructions, will allow the linker to recognize the code sequences. Minor variations like using different registers can easily be masked out. The details of how the code sequences are recognized will not be discussed here. We assume that the linker has the capabilities and concentrate on the actual work which has to be done now.

5.1 IA-32 Linker Optimizations

The linker is able to perform four different optimizations which save execution time by reducing run-time relocations and loads from memory. The diagram only shows three transitions but the initial exec to local exec transformation can be performed in addition to others. Since the code sequences for the Sun and GNU variants are different we need to discuss them here separately as well.

One word on the side effect of some of the optimizations. If the original code uses the general dynamic or local dynamic access model the <u>__tls_get_addr</u> function is used to access the variables. If none but these two models is used this means that the allocation of the TLS blocks can be deferred as explained in the previous sections. If the linker performs its optimizations access to the TLS block happens without __tls_get_addr getting the chance to eventually allocate the memory the static model is automatically enabled and the DF_STATIC_TLS flag must be set. This is normally not a deterrent since the access to the static TLS block is frequent and deferred allocation is really most useful for dynamically loaded code.

General Dynamic To Initial Exec

Probably the most important of the relaxations the linker can perform is the change from the general dynamic to the initial exec model. The general dynamic model is the most expensive at run-time and therefore should be avoided if possible. First we handle the Sun variant.

$\mathbf{GD} \rightarrow \mathbf{IE} \ \mathbf{Code} \ \mathbf{Transition}$	Initial Relocation	Symbol
0x00 leal x@dtlndx(%ebx),%edx	R_386_TLS_GD_32	Х
0x06 pushl %edx	R_386_TLS_GD_PUSH	Х
0x07 call x@TLSPLT	R_386_TLS_GD_CALL	х
0x0c popl %edx	R_386_TLS_GD_POP	х
0x0d nop		
\downarrow	' ↓	\downarrow
0x00 movl x@tpoff(%ebx),%edx	R_386_TLS_IE_32	х
0x06 movl %gs:0,%eax		
0x0c subl %edx,%eax		
	Outstanding Relocations	
GOT[n]	R_386_TLS_TPOFF32	Х

This optimization can be performed whenever an executable is created. The optimization for the GNU variant is similar:

$GD \rightarrow IE \ Code \ Transition$	Initial Relocation	Symbol
0x00 leal x@tlsgd(,%ebx,1),%eax	R_386_TLS_GD	Х
0x07 calltls_get_addr0plt	R_386_PLT32	tls_get_addr
\Downarrow	\downarrow	\Downarrow
0x00 movl %gs:0,%eax		
0x06 addl x@gotntpoff(%ebx),%eax	R_386_TLS_GOTIE	Х
	Outstanding Relocations	
GOT[n]	R_386_TLS_TPOFF	Х

It should now be clear why the general dynamic model code sequences for both variants are longer than necessary. The nop in Sun's case and the use of the SIB-form in the GNU variant are needed to have room for the IE code sequence.

General Dynamic To Local Exec

The symbol lookup rules for ELF define that if a symbol needed in the executable is defined in the executable it is always picked. The reason is that the executable is always at the head of the search scope list. Therefore the general dynamic to local exec is quite frequent as well and can save even more than the transition to the initial exec model.

$\mathbf{GD} \rightarrow \mathbf{LE} \mathbf{C}$	ode Transition	Initial Relocation	Symbol
0x00 leal	x@dtlndx(%ebx),%edx	R_386_TLS_GD_32	х
0x06 pushl	%edx	R_386_TLS_GD_PUSH	Х
0x07 call	x@TLSPLT	R_386_TLS_GD_CALL	х
0x0c popl	%edx	R_386_TLS_GD_POP	х
0x0d nop			
	\Downarrow	' ↓	\Downarrow
0x00 movl	\$x@tpoff,%edx	R_386_TLS_LE_32	х
0x05 nop	-		
0x06 movl	%gs:0,%eax		
0x0c subl	%edx,%eax		
		Outstanding Reloo	cations

This optimization for the Sun variant reduces the number of instructions by one and replaces the function call with a memory load and an arithmetic operation. The GNU variant is equally effective:

$GD \rightarrow LE$ Code Transition	Initial Relocation	Symbol
0x00 leal x@tlsgd(,%ebx,1),%eax	R_386_TLS_GD	Х
0x07 calltls_get_addr0plt	R_386_PLT32	tls_get_addr
\Downarrow	' ↓	\Downarrow
0x00 movl %gs:0,%eax		
0x06 addl \$x@ntpoff,%eax	R_386_TLS_LE	Х
	Outstanding Relocations	

Please note the length of the movl instruction in the replacement code. It assumes that a modR/M byte is used.

Local Dynamic to Local Exec

If the user did not tell the compiler that the code is intended for an executable it is still possible for the linker to optimize the code but as can be seen below, the result is not optimal.

$LD \rightarrow LE$ Code Transition	Initial Relocation	Symbol
0x00 leal x1@tmdnx(%ebx),%edx	R_386_TLS_LDM_32	x1
0x06 pushl %edx	R_386_TLS_LDM_PUSH	x1
0x07 call x1@TLSPLT	R_386_TLS_LDM_CALL	x1
0x0c popl %edx	R_386_TLS_LDM_POP	xl
 0x10 movl \$x10dtpoff,%edx	R_386_TLS_LDO_32	x1

		Outstanding Relo	cations
0x15 addl	%eax,%edx		
0x10 movl	\$x1@tpoff,%eax	R_386_TLS_LE_32	x1
0x0c nop			
0x0b nop			
0x0a nop			
0x09 nop			
0x08 nop			
0x07 nop			
0x06 nop			
0x00 movl	%gs:0,%eax		
	%eax,%edx ↓	↓	\Downarrow

The long sequence of nops is the result of the large code size for the code sequence generated for the local dynamic model. It is unavoidable at this point. Only the programmer telling the compiler that the code is for an executable could have avoided it. What is described here is what Sun documents. The GNU variant has to same problem but solves it with a bit less negative impact on run-time performance.

$LD \rightarrow LE$ Code Transition	Initial Relocation	Symbol
0x00 leal x1@tlsldm(%ebx),%eax	R_386_TLS_LDM	x1
0x06 calltls_get_addr0plt	R_386_PLT32	tls_get_addr
 0x10 leal x10dtpoff(%eax),%edx	R_386_TLS_LDO_32	x1
\downarrow	, ↓	\Downarrow
0x00 movl %gs:0,%eax 0x06 nop		
0x07 leal 0x0(%esi,1),%esi		
 0x10 leal x1@ntpoff(%eax),%edx	R_386_TLS_LE	x1
	Outstanding	Relocations

The instruction at address 0×07 requires some explanation. It might look some pretty expensive instruction which does a lot but in fact it is a no-op. The value of the esi register is stored in the same register after multiplying it with one and adding zero. The reason this instruction is chosen is that it is long, 4 bytes to be exact. This means to fill the 5 byte hole we only need one extra nop instruction. This is much cheaper than using seven nop instructions (similar to what Sun does).

In case the local dynamic model code is not computing the address and instead loads from or stores in the variable directly the transformed code is also simply loading or storing. The transformation is simple and just as documented in the example code above: replace the x1@dtpoff(%eax) expression with -x1@tpoff(%eax) which is accomplished by changing the R_386_TLS_LDO_32 relocation into a R_386_TLS_LE_32 relocation.

Initial Exec To Local Exec

The last optimization helps to squeeze out the last bit of performance if the code was already compiled for exclusive use in an executable and a variable was found to be available in the executable itself. This transition is much less wasteful than the local dynamic to local exec transition.

$IE \rightarrow LE \ Code \ Transition$	Initial Relocation	Symbol
0x00 movl x@tpoff(%ebx),%edx	R_386_TLS_IE_32	Х
0x06 movl %gs:0,%eax		
0x0c subl %edx,%eax		
\downarrow	' ↓	\Downarrow
0x00 movl \$x@tpoff,%edx	R_386_TLS_LE_32	х
0x05 nop		
0x06 movl %gs:0,%eax		
0x0c subl %edx,%eax		
	Outstanding Relo	ocations

This optimization saves one run-time relocation, transforms one memory load into a load of an immediate value but also adds a new instruction. This instruction is a nop and which does not disrupt the execution much. The GNU variant does not need such ugliness:

IE \rightarrow LE Code Transition	Initial Relocation	Symbol
0x00 movl %gs:0,%eax		
0x06 addl x@gotntpoff(%ebx),%eax	R_386_TLS_GOTIE	Х
\Downarrow	' ↓	\Downarrow
0x00 movl %gs:0,%eax		
0x06 leal x@ntpoff(%eax),%eax	R_386_TLS_LE	Х
	Outstanding Relocations	

5.2 SPARC Linker Optimizations

Since the model used for SPARC is mostly identical to that of IA-32 it is not surprising that the same four optimizations are available here as well. In general the optimization

are a bit cleaner due to the RISC instruction set of the SPARC processor which unlike the CISC of IA-32 has a uniform length for the instructions.

General Dynamic To Initial Exec

This optimization manages to get rid of one run-time relocation and the call to the __tls_get_addr function. But the memory allocation for the static TLS block cannot be deferred anymore and the DF_STATIC_TLS flag must be set.

$GD \rightarrow IE Co$	de Transition, 32-bit	Initial Relocation	Symbol
0x00 sethi	%hi(@dtlndx(x)),%o0	R_SPARC_TLS_GD_HI22	Х
0x04 add	%00,%lo(@dtlndx(x)),%00	R_SPARC_TLS_GD_LO10	Х
0x08 add	817,800,800	R_SPARC_TLS_GD_ADD	Х
0x0c call	tls_get_addr	R_SPARC_TLS_GD_CALL	Х
	\Downarrow	' ↓	\Downarrow
0x00 sethi	%hi(@tpoff(x)),%o0	R_SPARC_TLS_IE_HI22	Х
0x04 or	%00,%lo(@tpoff(x)),%00	R_SPARC_TLS_IE_LO10	Х
0x08 ld	[%17+%00] , %00		
0x0c add	%g7,%o0,%o0		
		Outstanding Reloca	tions
GOT[n]		R_SPARC_TLS_TPOFF32	Х

We do not list the 64-bit version here as well. The differences are the same as described in section 4.3.3. The actual register used for the GOT pointer (\$17 in the code above) can vary. The linker will figure the actual register used out from the instruction tagged with R_SPARC_TLS_GD_ADD.

General Dynamic To Local Exec

This optimization is also straight-forward, the instructions of the general dynamic model are simply replaced by those of the local exec model. The only thing to keep in mind is filling the short local exec code sequence with a nop.

$GD \rightarrow LE C$	ode Transition	Initial Relocation	Symbol
0x00 sethi	%hi(@dtlndx(x)),%o0	R_SPARC_TLS_GD_HI22	Х
0x04 add	%00,%lo(@dtlndx(x)),%00	R_SPARC_TLS_GD_LO10	Х
0x08 add	817,800,800	R_SPARC_TLS_GD_ADD	Х
0x0c call	tls_get_addr	R_SPARC_TLS_GD_CALL	Х
	\Downarrow	' ↓	\Downarrow
0x00 sethi	%hix(@tpoff(x)),%o0	R_SPARC_TLS_LE_HIX22	Х
0x04 xor	<pre>%00,%lox(@tpoff(x)),%00</pre>	R_SPARC_TLS_LE_LOX10	Х
0x08 add	%g7,%o0,%o0		
0x0c nop	-		
		Outstanding Reloca	tions

This optimization removes both run-time relocations and the call to the __tls_get_addr function. The executable must be marked with the DF_STATIC_TLS flag, though.

Local Dynamic To Local Exec

The transition from the local dynamic to the local exec model is also on SPARC the least optimal. It is best to enable the compiler to generate the optimal code right away. But the optimization is nevertheless effective since it eliminates one run-time relocation and the call to the __tls_get_addr function.

$LD \rightarrow LE C$	ode Transition	Initial Relocation	Symbol
0x00 seth	%hi(@tmdnx(x1)),%o0	R_SPARC_TLS_LDM_HI22	x1
0x04 add	%00,%lo(@tmndx(x1)),%00	R_SPARC_TLS_LDM_LO10	x1
0x08 add	817,800,800	R_SPARC_TLS_LDM_ADD	x1
0x0c call	tls_get_addr	R_SPARC_TLS_LDM_CALL	x1
• • •			
0x10 seth	_ %hix(@dtpoff(x1)),%l1	R_SPARC_TLS_LDO_HIX22	2 x1
0x14 xor	%l1,%lox(@dtpoff(x1)),%l1	R_SPARC_TLS_LDO_LOX22	2 x1
0x18 add	%o0,%l1,%l1	R_SPARC_TLS_LDO_ADD	x1
	\downarrow	' ↓	\Downarrow
0x00 nop			
0x04 nop			
0x08 nop			
0x0c mov	%g0, %o0		
0x10 seth	_ %hix(@tpoff(x1)),%o0	R_SPARC_TLS_LE_HIX22	x1
0x14 xor	%00,%lox(@tpoff(x1)),%00	R_SPARC_TLS_LE_LOX10	x1
0x18 add	%g7,%o0,%o0		
		Outstanding Relocati	ons

This optimization also requires that the executable is marked with the DF_STATIC_TLS flag.

Initial Exec To Local Exec

If the programmer told the compiler the code is meant for the executable but only the linker knows that a variable is defined in the executable itself the following optimization helps to eliminate the remaining run-time relocation.

$IE \rightarrow LE C$	ode Transition	Initial Relocation	Symbol
0x00 sethi	%hi(@tpoff(x)),%o0	R_SPARC_TLS_IE_HI22	х
0x04 or	%00,%lo(@tpoff(x)),%00	R_SPARC_TLS_IE_LO10	Х
0x08 ld	[%17+%00] , %00	R_SPARC_TLS_IE_LD	Х
0x0c add	%g7,%o0,%o0	R_SPARC_TLS_IE_ADD	Х
	\downarrow	\downarrow	\downarrow
0x00 sethi	<pre>%hix(@tpoff(x)),%o0</pre>	R_SPARC_TLS_LE_HIX22	х
0x04 xor	%00,%lox(@tpoff(x)),%00	R_SPARC_TLS_LE_LOX10	Х
0x08 mov	800,800		

0x0c add	%g7,%o0,%o0	
		Outstanding Relocations

Since the local exec model code sequence has only three instructions the instruction at address 0×08 is added as a no-op.

5.3 SH Linker Optimizations

As for IA-32 and SPARC the linker can perform a number of optimizations. But the repertoire is limited due to the structure of the SH code and the code sequences used.

General Dynamic to Initial Exec

If the initial exec model can be used code compiled using the general dynamic model can save two instructions and potentially one GOT entry by performing the following transformation:

$GD \rightarrow IE \ Code \ Transition$	Initial Relocation	Symbol
0x00 mov.l lf,r4		
0x02 mova 2f,r0		
0x04 mov.l 2f,r1		
0x06 add r0,r1		
0x08 jsr @rl		
0x0a add r12,r4		
0x0c bra 3f		
0x0e nop		
.align 2		
1: .long x@tlsgd	R_SH_TLS_GD_32	Х
2: .longtls_get_addr0plt		
3:		
\downarrow	\downarrow	\Downarrow
0x00 mov.l lf,r0		
0x02 stc gbr,r4		
0x04 mov.l @(r0,r12),r0		
0x06 bra 3f		
0x08 add r4,r0		
0x0a nop		
0x0c nop		
0x0e nop		
.align 2		
1: .long x@gottpoff	R_SH_TLS_IE_32	Х
2: .long 0		
3:		
	Outstanding Relo	cations
GOT[n]	R_SH_TLS_TPOFF32	Х

The call to __tls_get_addr has been optimized out and the instructions and the data definition associated with the jump are complete gone. Note that we can move the

 $\tt bra$ instruction for so that the now unnecessary memory locations filled with $\tt nop$ are never executed.

General Dynamic to Local Exec

The transformation from general dynamic to the local exec model is almost identical to the last transformation. Only we save one more instruction and there is no dynamic relocation left.

$GD \rightarrow IE Code Transition$	Initial Relocation	Symbol
0x00 mov.l 1f,r4		
0x02 mova 2f,r0		
0x04 mov.l 2f,r1		
0x06 add r0,r1		
0x08 jsr @r1		
0x0a add r12,r4		
0x0c bra 3f		
0x0e nop		
.align 2		
1: .long x@tlsgd	R_SH_TLS_GD_32	х
2: .longtls_get_addr@plt		
3:		
\downarrow	\downarrow	\Downarrow
0x00 mov.l 1f,r0		
0x02 stc gbr,r4		
0x04 bra 3f		
0x06 add r4,r0		
0x08 nop		
0x0a nop		
0x0c nop		
0x0e nop		
.align 2		
1: .long x@tpoff	R_SH_TLS_LE_32	Х
2: .long 0		
3:		
	Outstanding Relo	ocations
	8	

Again it is possible to place the bra instruction tactically well to avoid having the execute all the nop instructions which have to be filled in.

Local Dynamic to Local Exec

The final optimization allows converting local dynamic code sequences to locale exec code sequences. The code generation this way is potentially even more efficient than the local exec code sequence described above since the thread register is read only once.

Local Dynamic Model Code Sequence | Initial RelocationSymbol

			Outstanding Reloca	tions
.Lp:		x2@tpoff	R_SH_TLS_LE_32	x2
.Lp:	 .long	xl@tpoff	R_SH_TLS_LE_32	x1
	mov.l	.Lq,r1 r0,r1		
	mov.l mov.l	.Lp,rl		
2: 3:	.long	0		
1:	.long	0		
0x0e	nop .align	n 2		
0x0a 0x0c	nop			
0x08	nop			
0x04 0x06				
0x02	stc	gbr,r0		
0x00	bra	↓ 3f	↓ ↓	Ψ
.Lp:	.long	x2@dtpoff ↓	R_SH_TLS_LDO_32 ↓	x2 ↓
		x1@dtpoff	R_SH_TLS_LDO_32	x1
	mov.l			
	 mov.l	.Lq,rl		
	mov.l			
3:	• • •	.Lp,r1		
1: 2:		x1@tlsgd tls_get_addr@plt	R_SH_TLS_LD_32	x1
	.align			1
0x0c 0x0e	bra nop	3f		
0x0a	add	r12,r4		
0x06 0x08	add jsr	r0,r1 @r1		
	mov.l	2f,r1		
	mov.l mova			

Since computing the base address for the relocation used is now very simple (just loading the thead register) the prologue is almost empty. The one instruction can be executed in the branch delay slot of the jump over the first data.

5.4 Alpha Linker Optimizations

The Alpha linker optimizations are cleaner than either the IA-32 or SPARC, because there are no restrictions on the ordering of instructions.

The TLSGD/TLSLDM, LITERAL, and LITUSE relocations are related by sequence number in the assembly file. This causes them to be emitted adjacent into the object file.

Relaxation of the __tls_get_addr patterns cannot occur unless relocations TLSGD, LITERAL, and LITUSE_TLSGD appear in that exact sequence (and similar for TLSLDM). This is to distinguish the case where the TLSGD relocation is not associated with any one call sequence. The assembler will enforce the constraint that if LITUSE_TLSGD exists, the TLSGD and LITERAL relocations will be present, and no other LITUSE relocations will be associated with the LITERAL.

Relaxation of the __tls_get_addr patterns require that there be a GPDISP relocation at the offset immediately following the jsr.

$\mathbf{GD} \rightarrow \mathbf{IE} \ \mathbf{Code} \ \mathbf{Transition}$	Initial Relocation	Symbol
0x00 lda \$16,x(\$gp)	R_ALPHA_TLSGD	Х
0x04 ldq \$27,tls_get_addr(\$gp)	R_ALPHA_LITERAL	tls_get_addr
0x08 jsr \$26,(\$27),0	R_ALPHA_LITUSE	4
0x0c ldah \$29,0(\$26)	R_ALPHA_GPDISP	4
0x10 lda \$29,0(\$29)		
\downarrow	' ↓	\Downarrow
0x00 ldq \$16,x(\$gp)	R_ALPHA_GOTTPREL	Х
0x04 unop		
0x08 call_pal PAL_rduniq		
0x0c addq \$16,\$0,\$0		
0x10 unop		
	Outstanding F	Relocations
GOT[n]	R_ALPHA_TPOFF64	Х

General Dynamic To Initial Exec

General Dynamic To Local Exec

$GD \rightarrow LE$ Code Transition	Initial Relocation	Symbol
0x00 lda \$16,x(\$gp)	R_ALPHA_TLSGD	Х
0x04 ldq \$27,tls_get_addr(\$gp)	R_ALPHA_LITERAL	tls_get_addr
0x08 jsr \$26,(\$27),0	R_ALPHA_LITUSE	4
0x0c ldah \$29,0(\$26)	R_ALPHA_GPDISP	4
0x10 lda \$29,0(\$29)		
\downarrow	' ↓	\Downarrow
0x00 ldah \$16,x(\$31)	R_ALPHA_TPRELHI	Х
0x04 lda \$16,x(\$16)	R_ALPHA_TPRELLO	Х
0x08 call_pal PAL_rduniq		
0x0c addq \$16,\$0,\$0		
0x10 unop		
	Outstanding Relocations	

This transition is used if the offset of \times in the TLS block is within 2GiB. If the offset is larger, then the **GD** \rightarrow **IE** transition is used, except that there is no dynamic relocation.

If the offset of x in the TLS block is within 32KiB, then the first instruction is an lda and the second instruction is a unop.

Local Dynamic To Local Exec

The $LD \rightarrow LE$ transitions are identical to the $GD \rightarrow LE$ transitions, except that we reference the base of the module's TLS section rather than a specific variable.

Initial Exec To Local Exec

$IE \rightarrow LE \ Code \ Transition$	Initial Relocation Symbol
0x00 ldq \$1,x(\$gp)	R_ALPHA_GOTTPREL x
0x04 addq \$tp,\$1,\$0 ↓	↓ ↓
0x00 lda \$16,x(\$31)	R_ALPHA_TPREL x
0x04 addq \$tp,\$1,\$0	
	Outstanding Relocations

This transition is only used if the offset of \times in the TLS block is within 32KiB. If the offset is larger, then the code sequence is unchanged, but the dynamic relocation in the GOT is removed.

5.5 x86-64 Linker Optimizations

x86-64 linker optimizations closely match IA-32 optimizations of GNU variants.

General Dynamic To Initial Exec

This code transition should explain the 4 byte padding in the general dynamic code sequence on x86-64. The IE sequence is 4 bytes longer:

$\mathbf{GD} \rightarrow \mathbf{IE} \ \mathbf{Code} \ \mathbf{Transition}$	Initial Relocation	Symbol
0x00 .byte 0x66		
0x01 leaq x@tlsgd(%rip),%rdi	R_X86_64_TLSGD	Х
0x08 .word 0x6666		
0x0a rex64		
0x0b calltls_get_addr0plt	R_X86_64_PLT32	tls_get_addr
\downarrow	. ↓	\downarrow
0x00 movq %fs:0,%rax		
0x09 addq x@gottpoff(%rip),%rax	R_X86_64_GOTTPOFF	Х
Outstanding Relocations		elocations
GOT[n]	R_X86_64_TPOFF64	Х

General Dynamic To Local Exec

This transition is similar to the previous one, just the offset can be stored directly into the instruction:

$GD \rightarrow LE$ Code Transition	Initial Relocation	Symbol
0x00 .byte 0x66 0x01 leaq x@tlsgd(%rip),%rdi 0x08 .word 0x6666	R_X86_64_TLSGD	Х
0x0a rex64 0x0b calltls_get_addr0plt ↓	R_X86_64_PLT32 ↓	tls_get_addr ↓
0x00 movq %fs:0,%rax 0x09 leaq x@tpoff(%rax),%rax	R_X86_64_TPOFF32	Х
	Outstanding Relocations	

Local Dynamic to Local Exec

The following code transition requires padding in the resulting instruction:

$LD \rightarrow LE$ Code Transition	Initial Relocation	Symbol
0x00 leaq x1@tlsld(%rip),%rdi	R_X86_64_TLSLD	x1
0x07 calltls_get_addr@plt	R_X86_64_PLT32	tls_get_addr
 0x10 leaq x1@dtpoff(%rax),%rcx ↓	R_X86_64_DTPOFF32 ↓	×1 ↓
0x00 .word 0x6666		
0x02 .byte 0x66		
0x03 movq %fs:0,%rax		
• • •		
0x10 leaq x1@tpoff(%rax),%rdx	R_X86_64_TPOFF32	x1
	Outstanding Relocations	

Initial Exec To Local Exec

The last of the x86-64 code transitions:

IE \rightarrow LE Code Transition	Initial Relocation	Symbol
0x00 movq %fs:0,%rax		
0x09 addq x@gottpoff(%rip),%rax	R_X86_64_GOTTPOFF	х
\downarrow	' ↓	\Downarrow
0x00 movq %fs:0,%rax		
0x09 leaq x@tpoff(%rax),%rax	R_X86_64_TPOFF32	Х
	Outstanding Relocations	

5.6 s390 Linker Optimizations

The s390 ABI defines the same four linker optimizations as IA-32. The optimizations explain the __tls_get_offset function. All code sequences for s390 consist of basically three things:

- 1. extract the thread pointer,
- 2. get the offset of the requested variable to the thread pointer, and
- 3. an operation on the variable with an index/base operand that combines the thread pointer and the offset (e.g. la %rx, 0(%ry, %rz)).

All the optimizations have to do is to change the method how the offset is acquired.

General Dynamic To Initial Exec

The general dynamic access model is the most expensive one which makes this transition the most important one. For the general dynamic access model the code has to load a GOT offset from the literal pool and then call __tls_get_offset to get back the offset of the variable from the thread pointer. For the initial exec access model the code has to load a GOT entry that contains the offset of the variable from the thread pointer. One of the initial exec code variants uses a literal pool entry for the GOT offset. This makes the transition simple, the function call instruction is replaced by a load instruction and the literal pool constant x@tlsgd is replaced with x@gotntpoff:

$\mathbf{GD} \rightarrow \mathbf{IE}$ Code Transition	Initial Relocation	Symbol
l %r6,.L1L0(%r13)		
ear %r7,%a0		
1 %r2,.L2L0(%r13)		
bas %r14,0(%r6,%r13)	R_390_TLS_GDCALL	Х
la %r8,0(%r2,%r7) # %r8 = &x		
.LO: # literal pool, address in %r13		
.L1: .longtls_get_offset@pltL0		
.L2: .long x@tlsgd	R_390_TLS_GD32	х
\downarrow	' ↓	\Downarrow

l %r6,.L1L0(%r13)	1	
ear %r7,%a0		
l %r2,.L2L0(%r13)		
l %r2,0(%r2,%r12)	R_390_TLS_LOAD	х
la %r8,0(%r2,%r7) # %r8 = &x	-	
.L0: # literal pool, address in %r13		
.L1: .longtls_get_offset@pltL0		
.L2: .long x@gotntpoff	R_390_TLS_GOTIE32	х
	Outstanding Reloca	tions
GOT[n]	R_390_TLS_TPOFF32	Х

General Dynamic To Local Exec

The optimization that turns the general dynamic code sequence into the local exec code sequence is as simple as the general dynamic to initial exec transition. The local exec code sequence loads the offset of the variable to the thread pointer directly from the literal pool. The function call instruction of the general dynamic code sequence is turned into a nop and the literal pool constant x@tlsgd is replaced with x@ntpoff:

$GD \rightarrow LE$ Code Transition	Initial Relocation	Symbol
l %r6,.L1L0(%r13)		
ear %r7,%a0		
l %r2,.L2L0(%r13)	-	
bas %r14,0(%r6,%r13)	R_390_TLS_GDCALL	Х
la %r8,0(%r2,%r7) # %r8 = &x		
.L0: # literal pool, address in %r13		
.L1: .long _tls_get_offset@pltL0		
.L2: .long x@tlsgd	R_390_TLS_GD32	Х
\downarrow	. ↓	\Downarrow
l %r6,.L1L0(%r13)		
ear %r7,%a0		
l %r2,.L2L0(%r13)		
bc 0,0 # nop		
la %r8,0(%r2,%r7) # %r8 = &x		
.L0: # literal pool, address in %r13		
.L1: .longtls_get_offset@pltL0		
.L2: .long x@ntpoff	R_390_TLS_LE32	Х
	Outstanding Relo	cations

Local Dynamic To Local Exec

The local dynamic to local exec code transition is a bit more complicated. To get the address of a thread local variable in the local dynamic model three things need to be added: the thread pointer, the (negative) offset to the TLS block of the module the code is in and the offset to the variable in the TLS block. The local exec code just has to add the thread pointer to the (negative) offset to the variable from the thread pointer. The transition is done be replacing the function call with a nop, the literal pool constant xl@tlsldm with 0 and the @dtpoff constants with @ntpoff:

$LD \rightarrow LE$ Code Transition	Initial Relocation	Symbol
l %r6,.L1L0(%r13)		
ear %r7,%a0		
l %r2,.L2L0(%r13)		
bas %r14,0(%r6,%r13)	R_390_TLS_LDCALL	x1
la %r8,0(%r2,%r7)		
l %r9,.L3L0(%r13)		
la %r10,0(%r10,%r8) # %r10 = &x1		
l %r9,.L4L0(%r13)		
la %r10,0(%r10,%r8) # %r10 = &x2		
.L0: # literal pool, address in %r13		
.L1: .longtls_get_offset@pltL0		
.L2: .long x1@tlsldm	R_390_TLS_LDM32	x1
.L3: .long x1@dtpoff	R_390_TLS_LDO32	x1
.L4: .long x2@dtpoff	R_390_TLS_LDO32	x2
\downarrow	\Downarrow	\Downarrow
l %r6,.L1L0(%r13)		
ear %r7,%a0		
l %r2,.L2L0(%r13)		
bc 0,0 # nop		
la %r8,0(%r2,%r7)		
l %r9,.L3L0(%r13)		
la %r10,0(%r10,%r8) # %r10 = &x1		
l %r9,.L4L0(%r13)		
la %r10,0(%r10,%r8) # %r10 = &x2		
.L0: # literal pool, address in %r13		
.L1: .longtls_get_offset@pltL0		
.L2: .long 0		
.L3: .long x1@ntpoff	R_390_TLS_LE32	x1
.L4: .long x2@ntpoff	R_390_TLS_LE32	x2

Outstanding Relocations R_390_TLS_DTPMOD x1

Initial Exec To Local Exec

The code transition from initial exec to local exec doesn't improve the execution speed but for two of the three initial exec variants a GOT entry less is needed.

IE \rightarrow LE Code Transition	Initial Relocation	Symbol
ear %r7,%a0		
l %r8,.L1L0(%r13)		
l %r9,0(%r8,%r12)	R_390_TLS_LOAD	Х
la %r10,0(%r9,%r7) # %r10 = &x		
.LO: # literal pool, address in %r13		
.L1: .long x@gotntpoff	R_390_TLS_GOTIE32	Х
\downarrow	. ↓	\Downarrow
ear %r7,%a0		
l %r8,.L1L0(%r13)		
lr %r9,%r8 ; bcr 0,%r0		
la %r10,0(%r9,%r7) # %r10 = &x		
.LO: # literal pool, address in %r13		
.L1: .long x@ntpoff	R_390_TLS_LE32	Х
	Outstanding Reloc	cations

IE →	LE Code Transition	Initial Relocation	Symbol
	ear %r7,%a0		
	l %r8,.L1L0(%r13)		
	l %r9,0(%r8)	R_390_TLS_LOAD	Х
	la %r10,0(%r9,%r7) # %r10 = &x		
.L0:	<pre># literal pool, address in %r13</pre>		
.L1:	.long x@indntpoff	R_390_TLS_GOTIE32	х
	\downarrow	' ↓	\Downarrow
	ear %r7,%a0		
	1 %r8,.L1L0(%r13)	1	
	lr %r9,%r8 ; bcr 0,%r0		

```
la %r10,0(%r9,%r7) # %r10 = &x
...
.L0: # literal pool, address in %r13
.L1: .long x@ntpoff R_390_TLS_LE32 x
```

Outstanding Relocations

There is no IE \rightarrow LE code transition for the small GOT case because no literal pool entry exists where the modified constant x@ntpoff could be stored. For this case a slot in the GOT is used for the constant.

5.7 s390x Linker Optimizations

The same four optimizations as for s390 are available for s390x. The optimizations follow the same principles but with 64 bit instructions instead of 32 bit instructions. The 6 byte brasl instruction is replaced with either the 6 byte lg load instruction or the 6 byte bral 0, . nop. The 6 byte lg instruction is replaced with the 6 byte triadic shift by 0 bit slig that is used instead of the more appropriate lgr which unfortunatly has only 4 byte.

General Dynamic to Initial Exec

GD	IE Co	de Transition	Initial Relocation	Symbol
	ear	%r7,%a0		
	sllg	%r7,%r7,32		
	ear	%r7,%al		
	lg	%r2,.L1L0(%r13)		
	brasl	%r14,tls_get_offset@plt	R_390_TLS_GDCALL	Х
	la	%r8,0(%r2,%r7) # %r8 = &x		
.L0:	# lite	eral pool, address in %r13		
.L1:	.quad	x@tlsgd	R_390_TLS_GD64	Х
		\Downarrow	. ↓	\Downarrow
	ear	%r7,%a0		
	sllg	%r7,%r7,32		
	ear	%r7,%al		
	lg	%r2,.L1L0(%r13)		
	lg	%r2,0(%r2,%r12)	R_390_TLS_LOAD	Х
	la	%r8,0(%r2,%r7) # %r8 = &x		
.L0:	# lite	eral pool, address in %r13		
.L1:	.quad	x@gotntpoff	R_390_TLS_GOTIE64	Х
			Outstanding Reloc	ations
GOT [n]		R_390_TLS_TPOFF64	Х

General Dynamic to Local Exec

GD -	→ LE C	ode Transition	Initial Relocation	Symbol
	ear	%r7,%a0		
	sllg	%r7,%r7,32		
	ear	%r7,%al		
	lg	%r2,.L1L0(%r13)		
	brasl	%r14,tls_get_offset@plt	R_390_TLS_GDCALL	Х
	la	%r8,0(%r2,%r7) # %r8 = &x		
	•••			
.L0:	# lite	eral pool, address in %r13		
.L1:	.quad	x@tlsgd	R_390_TLS_GD64	Х
		\Downarrow	\downarrow	\Downarrow
	ear	%r7,%a0		
	sllg	%r7,%r7,32		
	ear	%r7,%al		
	lg	%r2,.L1L0(%r13)		
	brcl	0,.		
	la	%r8,0(%r2,%r7) # %r8 = &x		
	• • •			
.L0:	# lite	eral pool, address in %r13		
.L1:	.quad	x@ntpoff	R_390_TLS_LE64	Х
			Outstanding Relo	cations

Local Dynamic to Local Exec

LD –	→ LE Co	ode Transition	Initial Relocation	Symbol
	ear	%r7 , %a0		
	sllg	%r7,%r7,32		
	ear	%r7,%al		
	lg	%r2,.L1L0(%r13)		
	brasl	%r14,tls_get_offset@plt	R_390_TLS_LDCALL	x1
	la	%r8,0(%r2,%r7)		
	lg	%r9,.L2L0(%r13)		
	la	%r10,0(%r9,%r8) # %r10 = &x1		
	lg	%r9,.L3L0(%r13)		
	la	%r10,0(%r9,%r8) # %r10 = &x2		
.L0:	# lite	eral pool, address in %r13		
.L1:	.quad	x1@tlsldm	R_390_TLS_LDM64	x1

.L2:	.quad	x1@dtpoff	R_390_TLS_LD064	x1
.L3:	.quad	x2@dtpoff	R_390_TLS_LDO64	x2
		\downarrow	' ↓	\Downarrow
	ear	%r7 , %a0		
	sllg	%r7,%r7,32		
	ear	%r7,%al		
	lg	%r2,.L1L0(%r13)		
	brcl	0,.		
	la	%r8,0(%r2,%r7)		
	lg	%r9,.L2L0(%r13)		
	la	%r10,0(%r9,%r8) # %r10 = &x1		
	lg	%r9,.L3L0(%r13)		
	la	%r10,0(%r9,%r8) # %r10 = &x2		
.L0:	# lite	eral pool, address in %r13		
.L1:	.quad	0		
.L2:	.quad	xl@ntpoff	R_390_TLS_LE64	x1
.L3:	.quad	x2@ntpoff	R_390_TLS_LE64	x2
			Outstanding Reloca	tions

Initial Exec to Local Exec

$IE \rightarrow LE$ Code Transition			Initial Relocation	Symbol
	ear	%r7,%a0		
	sllg	%r7,%r7,32		
	ear	%r7,%al		
	lg	%r8,.L1L0(%r13)		
	lg	%r9,0(%r8,%r12)	R_390_TLS_LOAD	Х
	la	%r10,0(%r9,%r7) # %r10 = &x		
.L0:	# lit	eral pool, address in %r13		
.L1:	.quad	l x@gotntpoff	R_390_TLS_GOTIE64	Х
		\Downarrow	. ↓	\Downarrow
	ear	%r7,%a0		
	sllg	%r7,%r7,32		
	ear	%r7,%a1		
	lg	%r8,.L1L0(%r13)		
	sllg	%r9,%r8,0		
	la	%r10,0(%r9,%r7) # %r10 = &x		
.L0:	# lit	eral pool, address in %r13		
.L1:	.quad	d x@ntpoff	R_390_TLS_LE64	Х
			Outstanding Reloc	ations

$IE \rightarrow$	LE Co	ode Transition	Initial Relocation	Symbol
	ear	%r7,%a0		
	sllg	%r7,%r7,32		
	ear	%r7 , %al		
	lg	%r8,.L1L0(%r13)		
	lg	%r9,0(%r8)	R_390_TLS_LOAD	Х
	la	%r10,0(%r9,%r7) # %r10 = &x		
.L0:	# lit	ceral pool, address in %r13		
.L1:	.quad	d x@indntpoff	R_390_TLS_GOTIE64	Х
		\Downarrow	. ↓	\Downarrow
	ear	%r7 , %a0		
	sllg	%r7,%r7,32		
	ear	%r7 , %al		
	lg	%r8,.L1L0(%r13)		
	sllg	%r9,%r8,0		
	la	%r10,0(%r9,%r7) # %r10 = &x		
	•••			
.L0:	# lit	ceral pool, address in %r13		
.L1:	.quad	d x@ntpoff	R_390_TLS_LE64	Х
			Outstanding Reloc	ations

6 New ELF Definitions

This section shows the actual definitions for the newly introduced constants necessary to describe the extended ELF format. The generic extensions are:

```
#define SHF_TLS (1 << 10)
#define STT_TLS 6
#define PT_TLS 7</pre>
```

6.1 New IA-64 ELF Definitions

```
#define R_IA64_TPREL14
                             0x91 /* @tprel(sym+add), imm14 */
#define R_IA64_TPREL22
                             0x92 /* @tprel(sym+add),imm22 */
#define R_IA64_TPREL64I
                             0x93 /* @tprel(sym+add), imm64 */
#define R_IA64_TPREL64MSB
                             0x96 /* @tprel(sym+add),data8 MSB */
#define R_IA64_TPREL64LSB
                             0x97 /* @tprel(sym+add), data8 LSB */
#define R_IA64_LTOFF_TPREL22 0x9a /* @ltoff(@tprel(s+a)),imm2 */
#define R_IA64_DTPMOD64MSB
                             0xa6 /* @dtpmod(sym+add),data8 MSB */
#define R_IA64_DTPMOD64LSB
                           0xa7 /* @dtpmod(sym+add),data8 LSB */
#define R_IA64_LTOFF_DTPMOD22 0xaa /* @ltoff(@dtpmod(sym+add)),imm22 */
#define R_IA64_DTPREL14
                             0xb1 /* @dtprel(sym+add), imm14 */
#define R IA64 DTPREL22
                             0xb2 /* @dtprel(sym+add),imm22 */
#define R_IA64_DTPREL64I
                             0xb3 /* @dtprel(sym+add),imm64 */
                           0xb4 /* @dtprel(sym+add),data4 MSB */
#define R_IA64_DTPREL32MSB
#define R_IA64_DTPREL32LSB
                             0xb5 /* @dtprel(sym+add), data4 LSB */
#define R_IA64_DTPREL64MSB
                             0xb6 /* @dtprel(sym+add),data8 MSB */
#define R_IA64_DTPREL64LSB
                             0xb7 /* @dtprel(sym+add), data8 LSB */
#define R_IA64_LTOFF_DTPREL22 0xba /* @ltoff(@dtprel(s+a)), imm22 */
```

The operators used in the code sequences are defined as follows:

- @ltoff(*expr*) Requests the creation of a GOT entry that will hold the full value of *expr* and computes the qp-relative displacement to that GOT entry.
- @tprel (expr) Computes a tp-relative displacement the difference between the effective address and the value of the thread pointer. The expression must evaluate to an effective address within a thread-specific data segment.
- @dtpmod(expr) Computes the load module index corresponding to the load module that contains the definition of the symbol referenced by the relocation. When used in conjunction with the @ltoff() operator, it evaluates to the gp-relative offset of a linkage table entry that holds the computed load module index.
- @dtprel(expr) Computes a dtv-relative displacement the difference between the effective address and the base address of the thread-local storage block that contains the definition of the symbol referenced by the relocation. When used in conjunction with the @ltoff() operator, it evaluates to the gp-relative offset of a linkage table entry that holds the computed displacement.

6.2 New IA-32 ELF Definitions

#define R_386_TLS_TPOFF	14	/ *	Negative offset in static TLS block (GNU version) */
#define R_386_TLS_IE	15	/*	Absolute address of GOT entry for negative static TLS block offset */
#define R_386_TLS_GOTIE	16	/*	GOT entry for negative static TLS block offset */
#define R_386_TLS_LE	17	/*	Negative offset relative to static TLS (GNU version) */
#define R_386_TLS_GD	18	/*	Direct 32 bit for GNU version of GD TLS $\star/$
#define R_386_TLS_LDM	19	/*	Direct 32 bit for GNU version of LD TLS in LE code */
#define R_386_TLS_GD_32	24	/*	Direct 32 bit for GD TLS */
#define R_386_TLS_GD_PUSH	25	/ *	Tag for pushl in GD TLS code */
#define R_386_TLS_GD_CALL	26	/*	Relocation for call to
#define R_386_TLS_GD_POP			Tag for popl in GD TLS code */
#define R_386_TLS_LDM_32			Direct 32 bit for local dynamic code */
#define R_386_TLS_LDM_PUSH	29	/*	Tag for pushl in LDM TLS code */
#define R_386_TLS_LDM_CALL	30	/*	Relocation for call to
#define R_386_TLS_LDM_POP	31	/*	Tag for popl in LDM TLS code */
#define R_386_TLS_LDO_32	32	/ *	Offset relative to TLS block */
#define R_386_TLS_IE_32	33	/*	GOT entry for static TLS block */
#define R_386_TLS_LE_32	34	/*	Offset relative to static TLS block */
<pre>#define R_386_TLS_DTPMOD32</pre>	35	/ *	ID of module containing symbol */
#define R_386_TLS_DTPOFF32	36	/*	Offset in TLS block */
#define R_386_TLS_TPOFF32	37	/ *	Offset in static TLS block */

The operators used in the code sequences are defined as follows:

- @dtlndx(expr) Allocate two contiguous entries in the GOT to hold a tls_index structure (for passing to __tls_get_addr). The instructions referencing this entry will be bound to the first of the two GOT entries.
- @tlsgd(expr) This expression is the eqpuivalent of @dtlndx(expr) for the GNU
 variant of the calling conventions. The linker is also allocating to two consecutive entries in the GOT and the processing of the relocation produces the offset
 of the first entry as the value of the expression. The only difference is that the
 function called is ___tls_get_addr.

- @tlsplt This expression is used in the call instructions to __tls_get_addr in the Sun variants. The call instruction is associated with the symbol the whole code sequence this instruction is part of deals with. The R_386_TLS_xxx_CALL relocations generated for the call instructions will reference the symbol. The linker will insert a reference to __tls_get_addr.
- @tmndx(expr) Allocate two contiguous entries in the GOT to hold a tls_index structure (for passing to __tls_get_addr). The ti_offset field of the object will be set to 0 (zero) and the ti_module field will be filled in at run-time. The call to __tls_get_addr will return the starting offset of the dynamic TLS block.
- @tlsldm(expr) This expression is the GNU variant of @tmndx(expr). Just as for @tlsgd(expr) the only difference is that the function called in the following call instruction is ___tls_get_addr.
- @dtpoff Calculate the offset of the variable it is added to relative to the TLS block it is contained in. The value is used as an immediate value of an addend and is not associated with a specific register.
- @tpoff Calculate the offset of the variable it is added to relative to the static TLS block. The linker allocates one GOT entry for the result of the relocation.

The operator must be used to compute an immediate value. The linker will report an error if the referenced variable is not defined or it is not code for the executable itself. No GOT entry is created in this case.

If used in the form @tpoff(*expr*) the offset of the variable in *expr* relative to the static TLS block is calculated. The linker allocates one GOT entry for the result of the relocation.

@ntpoff Calculate the negative offset of the variable it is added to relative to the static TLS block.

The operator must be used to compute an immediate value. The linker will report an error if the referenced variable is not defined or it is not code for the executable itself. No GOT entry is created in this case.

@gotntpoff This expression is the GNU variant of @tpoff(*expr*). The difference is that the GOT slot allocated by it it must be added to a variable and that the relocation is for both movl and addl assembler instruction which is relevant of the code sequence is transformed to the Local Exec model by the linker.

The @gotntpoff is also **not** used for immediate instructions. Instead the GNU variant of the Local Exec model will also use the @tpoff expression. Since the Local Exec model is as simple as it gets the linker does not have to be aware of the differences of the two variants. No conversion can be performed and therefore the expression is used exclusively to get the linker fill in the correct offset.

@indntpoff This expression is similar to @gotntpoff, but for use in position dependent code. While @gotntpoff resolves to GOT slot address relative to the start of the GOT in the movl or addl instructions, @indntpoff resolves to the absolute GOT slot address.

6.3 New SPARC ELF Definitions

#define	R_SPARC_TLS_GD_HI22	56
#define	R_SPARC_TLS_GD_LO10	57
#define	R_SPARC_TLS_GD_ADD	58
#define	R_SPARC_TLS_GD_CALL	59
#define	R_SPARC_TLS_LDM_HI22	60
#define	R_SPARC_TLS_LDM_LO10	61
#define	R_SPARC_TLS_LDM_ADD	62
#define	R_SPARC_TLS_LDM_CALL	63
#define	R_SPARC_TLS_LDO_HIX22	64
#define	R_SPARC_TLS_LDO_LOX10	65
#define	R_SPARC_TLS_LDO_ADD	66
#define	R_SPARC_TLS_IE_HI22	67
#define	R_SPARC_TLS_IE_LO10	68
#define	R_SPARC_TLS_IE_LD	69
#define	R_SPARC_TLS_IE_LDX	70
#define	R_SPARC_TLS_IE_ADD	71
#define	R_SPARC_TLS_LE_HIX22	72
#define	R_SPARC_TLS_LE_LOX10	73
#define	R_SPARC_TLS_DTPMOD32	74
#define	R_SPARC_TLS_DTPMOD64	75
#define	R_SPARC_TLS_DTPOFF32	76
#define	R_SPARC_TLS_DTPOFF64	77
#define	R_SPARC_TLS_TPOFF32	78
#define	R_SPARC_TLS_TPOFF64	79

The operators used in the code sequences are defined as follows:

- @dtlndx(expr) Allocate two contiguous entries in the GOT to hold a tls_index structure (for passing to __tls_get_addr). The instructions referencing this entry will be bound to the first of the two GOT entries.
- @tmndx(expr) Allocate two contiguous entries in the GOT to hold a tls_index structure (for passing to __tls_get_addr). The ti_offset field of the object will be set to 0 (zero) and the ti_module field will be filled in at run-time. The call to __tls_get_addr will return the starting offset of the dynamic TLS block.
- @tpoff(expr) Calculate the negative offset of the variable in expr relative to the static TLS block.

6.4 New SH ELF Definitions

#define R_SH_TLS_GD_32 144
#define R_SH_TLS_LD_32 145
#define R_SH_TLS_LDO_32 146
#define R_SH_TLS_IE_32 147

#define R_SH_TLS_LE_32 148
#define R_SH_TLS_DTPMOD32 149
#define R_SH_TLS_DTPOFF32 150
#define R_SH_TLS_TPOFF32 151

The operators used in the code sequences are defined as follows:

- @tlsgd(expr) This expression is the eqpuivalent of @dtlndx(expr) for the GNU
 variant of the calling conventions. The linker is also allocating to two consecutive entries in the GOT and the processing of the relocation produces the offset
 of the first entry as the value of the expression. The only difference is that the
 function called is ___tls_get_addr.
- @tlsldm(expr) This expression is the GNU variant of @tmndx(expr). Just as for @tlsgd(expr) the only difference is that the function called in the following call instruction is ___tls_get_addr.
- @dtpoff Calculate the offset of the variable it is added to relative to the TLS block it is contained in. The value is used as an immediate value of an addend and is not associated with a specific register.
- @tpoff Calculate the offset of the variable it is added to relative to the static TLS block. The linker allocates one GOT entry for the result of the relocation.

The operator must be used to compute an immediate value. The linker will report an error if the referenced variable is not defined or it is not code for the executable itself. No GOT entry is created in this case.

If used in the form <code>@tpoff(expr)</code> the offset of the variable in *expr* relative to the static TLS block is calculated. The linker allocates one GOT entry for the result of the relocation.

<code>@gottpoff</code> Represents the offset in the GOT for the entry which contains the tls_index entries for the variable the relocation is attached to.

6.5 New x86-64 ELF Definitions

#define	R_X86_64_DTPMOD64	16	/*	ID of module containing symbol */
#define	R_X86_64_DTPOFF64	17	/*	Offset in TLS block */
#define	R_X86_64_TPOFF64	18	/*	Offset in initial TLS
				block */
#define	R_X86_64_TLSGD	19	/*	PC relative offset to GD GOT
				block */
#define	R_X86_64_TLSLD	20	/*	PC relative offset to LD GOT
				block */
#define	R_X86_64_DTPOFF32	21	/*	Offset in TLS block */
#define	R_X86_64_GOTTPOFF	22	/ *	PC relative offset to IE GOT
				entry */
#define	R_X86_64_TPOFF32	23	/*	Offset in initial TLS
				block */

The operators used in the code sequences are defined as follows:

- @tlsgd(%rip) Allocate two contiguous entries in the GOT to hold a tls_index structure (for passing to __tls_get_addr). It may be used only in the exact x86-64 general dynamic code sequence shown above.
- @tlsld(%rip) Allocate two contiguous entries in the GOT to hold a tls_index structure (for passing to __tls_get_addr). The ti_offset field of the object will be set to 0 (zero) and the ti_module field will be filled in at run-time. The call to __tls_get_addr will return the starting offset of the dynamic TLS block. It may be only used in the exact code sequence as shown above.
- @dtpoff Calculate the offset of the variable relative to the start of the TLS block it is contained in. The value is used as an immediate value of an addend and is not associated with a specific register.
- @gottpoff(%rip) Allocate one GOT entry to hold a variable offset in initial TLS block (relative to TLS block end, %fs:0). The operator must be used in movq or addq instructions only.
- @tpoff Calculate the offset of the variable relative to TLS block end, %fs:0. No GOT entry is created.

6.6 New s390/s390x ELF Definitions

```
#define R_390_TLS_LOAD
                          37 /* Tag for load insn in TLS code */
#define R_390_TLS_GDCALL 38 /* Tag for call insn in TLS code */
#define R 390 TLS LDCALL 39 /* Tag for call insn in TLS code */
#define R_390_TLS_GD32
                         40 /* Direct 32 bit for general dynamic
                                thread local data */
#define R_390_TLS_GD64
                          41 /* Direct 64 bit for general dynamic
                                thread local data */
#define R 390 TLS GOTIE12 42 /* 12 bit GOT offset for static TLS
                                block offset */
#define R 390 TLS GOTIE32 43 /* 32 bit GOT offset for static TLS
                                block offset */
#define R_390_TLS_GOTIE64 44 /* 64 bit GOT offset for static TLS
                                block offset*/
#define R_390_TLS_LDM32
                          45 /* Direct 32 bit for local dynamic
                                thread local data in LE code */
#define R_390_TLS_LDM64
                          46 /* Direct 64 bit for local dynamic
                                thread local data in LE code */
#define R_390_TLS_IE32
                          47 /* 32 bit address of GOT entry for
                                negated static TLS block offset */
#define R 390 TLS IE64
                          48 /* 64 bit address of GOT entry for
                                negated static TLS block offset */
#define R 390 TLS IEENT
                          49 /* 32 bit rel. offset to GOT entry for
                                negated static TLS block offset */
```

#define R_390_TLS_LE32	50 /*	32 bit negated offset relative
		to static TLS block */
#define R_390_TLS_LE64	51 /*	64 bit negated offset relative
		to static TLS block */
#define R_390_TLS_LDO32	52 /*	32 bit offset relative to TLS
		block */
#define R_390_TLS_LDO64	53 /*	64 bit offset relative to TLS
		block */
#define R_390_TLS_DTPMOD	54 /*	ID of module containing symbol */
#define R_390_TLS_DTPOFF	55 /*	Offset in TLS block */
#define R_390_TLS_TPOFF	56 /*	Negated offset in static TLS
		block */

The operators used in the code sequences are defined as follows:

- @tlsgd Allocate two contiguous entries in the GOT to hold a tls_index structure. The value of the expression x@tlsgd is the offset from the start of the GOT to the tls_index structure for the symbol x. The call to __tls_get_offset with the GOT offset to the tls_index structure of x will return the offset of the thread local variable x to the TCB pointer. The @tlsgd operator may be used only in the general dynamic access model as shown above.
- @tlsldm Allocate two contiguous entries in the GOT to hold a tls_index structure. The ti_offset field of the object will be set to 0 (zero) and the ti_module field will be filled in a at run-time. The value of the expression x@tlsldm is the offset from the start of the GOT to this special tls_index structure. The call to __tls_get_offset with the GOT offset to this special tls_index structure will return the offset of the dynamic TLS block to the TCB pointer. The @tlsgd operator may be used only in the local dynamic access model as shown above.
- **@dtpoff** Calculate the offset of the variable relative to the start of the TLS block it is contained in. The <code>@dtpoff</code> operator may be used only in the local dynamic access model as shown above.
- @ntpoff The value of the expression x@ntpoff is the offset of the thread local variable x relative to the TCB pointer. No GOT entry is created in this case. The @ntpoff operator may be used only in the local exec model as shown above.
- **@gotntpoff** Allocate a GOT entry to hold the offset of a variable in the initial TLS block relative to the TCB pointer. The value of of the expression x@gotntpoff is offset in the GOT to the allocated entry. The @gotntpoff operator may be used only in the initial exec model as shown above.
- @indntpoff This expression is similar to @gotntpoff. The difference is that the value of x@indntpoff is not a GOT offset but the address of the allocated GOT entry itself. It is used in position dependent code and in combination with the larl instruction. The @indntpoff operator may be used only in the initial exec model as shown above.

7 Revision History

- 2002-1-27 First version. The information and structure of the document is mainly based on the IA-64 ABI document and the document from Sun Microsystems (written by Mike Walker <Michael.Walker@sun.com>) describing their implementation for SPARC and IA-32.
- 2002-1-31 More edits. Fix some embarrassing mistakes. Better wording.
- **2002-2-17** Update GNU-specific i386 definitions. Internal changes to use more standard macro packages.
- 2002-4-8 Integrated the SH ABI. Based on the notes from Kaz Kojima <kkojima@rr.iij4u.or.jp>.
- 2002-5-20 Update GNU x86 code sequences. Mostly removal of nops. Introduce @ntpoff and its relocation.
- 2002-9-18 Update GNU x86 code sequences. Introduce @gotntpoff, @indntpoff and its relocations.
- 2002-9-23 Some typos and erros fixed by Andreas Jaeger <aj@suse.de>.
- 2002-10-15 Complete SH ABI.
- 2002-10-21 x86-64 ABI description added by Jakub Jelínek <jakub@redhat.com>.
- 2002-10-23 Alpha ABI added by Richard Henderson <rth@redhat.com>.
- 2002-10-23 Publish x86 code to directly access memory from via %gs.
- 2002-11-9 Internal TEX code improvements.
- 2002-11-14 Correct contradicting description of IA-32 @ntpoff.
- 2003-1-28 Integrate s390 description. Contributed by Martin Schwidefsky <schwidefsky@de.ibm.com>.